

# MIC IP fusion 9000i





The camera's distinctive, ruggedized design is wellsuited for extreme environments and adverse weather conditions such as high winds, rain, fog, ice, and snow.

Precision engineered using Bosch's domain expertise in material and mechanical engineering, the camera offers the most advanced imaging and positioning system solution available on the market.

#### **Functions**

#### **Exceptional imaging performance**

The MIC IP fusion 9000i camera incorporates a high-performance thermal imaging core and a 1080p starlight camera integrated in the same housing. This allows the camera to deliver simultaneous thermal and visible video streams, maximizing the ability to detect and react to long-range threats.













- ► Ruggedized IP PTZ camera with high performance thermal imager and HD visible imager sitting side-by-side
- ▶ Designed to provide the highest availability of useable images regardless of lighting conditions in extreme environments (weather, dust/debris/smoke, etc.)
- ► Unique metadata fusion feature provides the ultimate in situation awareness
- ► Exceptional early detection capabilities: Object detection up to 4517 m (14,820 ft) based on DRI criteria
- ► Advanced on-board intelligent video tracking, object detection even when camera is on tours

#### Thermal imager

The thermal imager incorporates the latest un-cooled vanadium oxide microbolometer technology. This high sensitivity thermal imager is equipped with a fixed focal length Athermal lens that balances the field-of-view with maximizing the detection distance. User-adjustable settings for contrast and gain allow operators to optimize the image, ensuring delivery of the highest quality video. In addition, a wide variety of user-selectable thermal color modes are available allowing further optimization of the thermal image. Depending on model mix, QVGA resolution (320 pixels) and VGA resolution (640 pixels) versions are available, with choice of low (<9Hz) or high (30Hz) frame rates.

### Visible imager

The 1080p60-capable visible imager has starlight technology and a 30x optical/12x digital zoom lens that provides high-quality images, excellent color performance, and unbeatable low-light sensitivity. High dynamic range ensures clear image reproduction in the most challenging high-contrast scenes.

**Video** - MIC IP fusion 9000i 2 | 14

### Ruggedized design for extreme applications

The MIC IP fusion 9000i camera is designed for surveillance applications beyond the mechanical capabilities of normal PTZ domes or conventional positioning systems.

#### Ingress

The camera is environmentally sealed and complies with Type 6P and IP68 standards, when attached to a MIC-DCA or a MIC-WMB. This level of protection eliminates any risk of dust or water ingress, making the camera a perfect choice for use in extreme environments with rain, dust, snow, flying debris, and other challenging conditions.

In addition, the MIC camera's ingress protection method does not need periodic maintenance, which is required on cameras with pressurized housings.

## · Wide operating temperature range

The camera's operating temperature range of -40 °C to +65 °C (-40 °F to +149 °F) enables reliable surveillance monitoring in global locations from cold northern latitudes to hot equatorial and desert regions.

#### Rugged construction

The all-metal body has been engineered to withstand IK10-level impacts, and continuous low-frequency vibration. With its symmetrical, cross-section designed surfaces, the camera is also well-suited to operating in sites with high wind conditions.

#### · Excellent corrosion protection

The camera benefits from Bosch Automotive domain knowledge in material engineering and coatings. As a result, the superior metallurgy, chromate based pre-coating, and paint finish of the camera provides unprecedented protection against corrosion. Reliability is ensured by the camera's ability to withstand a 2000-hour salt atmosphere at elevated temperature corrosion resistance test, according to the ASTM B117 test method.

### · Window Wiper and Defroster

The camera features a highly durable, silicone wiper which removes moisture from both the glass and germanium windows. In addition, both windows incorporate embedded defrosters that minimize build-up of snow and ice, ensuring the highest-possible image details in extreme cold and moist conditions.

The wiper can also be integrated with third-party washer systems for regular cleaning and maintenance activities.

#### Intelligent Video Analytics on the edge

The camera includes the latest release of Intelligent Video Analytics for monitoring both the visible and the thermal image streams.

Designed for mission-critical applications, the video analytics can reliably detect, track, and analyze moving objects while suppressing unwanted alarms from spurious sources in the image, even in harsh weather conditions.

Advanced tasks like multiple line crossing, loitering, idle / removed object detection, crowd density estimation, occupancy and people counting are available for live alarming and forensic search. Object filters based on size, speed, direction, aspect ratio, and color can be defined.

Set-up time is minimized because only the installation height of the camera must be entered to calibrate the analytics.

After the camera is calibrated, the analytics engine can automatically classify objects as upright person, car, bike, or truck.

## Video Analytics while camera is moving

The Intelligent Video Analytics can trigger an alarm when the visible imager detects objects in motion in alarm fields while the camera is moving.

These alarm fields are defined once across all PTZ camera views. Any part of those fields that is currently within the camera's view becomes active. Thus, guard tours sweeping across the monitored areas in order to provide an intruder less time to slip by can now automatically alarm on those intruders as

If desired, the alarm can even be used to trigger the camera's Intelligent Tracking feature.

#### **Metadata Fusion imaging**

The metadata fusion feature enables operators to receive notification of detected events from both thermal and visible image streams, regardless of which image stream they are viewing. This gives operators a much higher level of situational awareness, and eliminates the need to monitor both visible and thermal images constantly.

For example, a standard camera viewing a scene with limited visibility produces an image such as the one below.



**Video** - MIC IP fusion 9000i 3 | 14

The same scene viewed using the visible imager of the MIC IP fusion 9000i camera would include metadata fusion events detected by the thermal imager, as shown below.



Once alerted, operators can switch to the thermal image (below) of the scene, where they can easily see the objects creating the alarm. Hence, the metadata fusion feature provides enhanced situational awareness.



#### **Intelligent Tracking**

The newest generation of the Intelligent Tracking feature ensures smoother camera motion for more comfortable viewing and more reliable tracking of objects even under challenging scenes.

On the visible imager, when Intelligent Video Analytics application detects objects or individuals, the camera can automatically activate the Intelligent Tracking feature, which controls the pan/tilt/zoom actions of the camera in order to track objects and keep them in view.

Areas with potentially interfering background motion (moving trees, pulsating lights, and busy roads) can be masked out.

The camera supports 2 Intelligent Tracking modes:

 Auto mode: In this mode, the camera follows any object that has triggered an alarm in the Intelligent Video Analytics application. This mode is most useful for scenarios where the alarm cases can be clearly defined, for example, when no motion is expected at all.  Click mode: In this mode, users can click on any object detected by the Intelligent Video Analytics application to enable the camera to track the movement of the selected object. This mode is most useful for scenarios where normal scene activity is expected.

#### H.265 Video encoding

The camera is designed on the most efficient and powerful H.264 and H.265/HEVC encoding platform. The camera is capable of delivering high-quality and high-resolution video with very low network load. With a doubling of encoding efficiency, H.265 is the compression standard of choice for IP video surveillance systems.

### Intelligent streaming

Smart encoding capabilities, together with Intelligent Dynamic Noise Reduction technology and analytics, make the bandwidth consumption drop to extremely low levels. Only relevant information in the scene, such as motion or objects found with the analytics, are encoded.

The camera is capable of providing 4 streams of thermal video and 4 streams of HD visible video simultaneously (8 streams total). This allows the camera to deliver independent, configurable streams for live viewing, recording, or remote monitoring via constrained bandwidths.

## **Image Stabilization**

Cameras on unstable mounts can move sufficiently to change the field of view. The higher the zoom value, the larger the change of the field of view. This change can make images unusable.

The camera has an Image stabilization algorithm that lets the camera sense continuous vibration. If it detects vibration, the camera corrects the shaky video in the vertical axis and the horizontal axis. The result is excellent image clarity and a stable field of view on the monitor. The Image stabilization function is important to eliminate movement that unstable camera mounts cause.

Note: Image stabilization is available on the visible camera only.

#### **Other Features**

The camera includes many advanced features that work to maximize performance and satisfy the most demanding system operation requirements.

#### Scene modes

The camera has a very intuitive user interface that allows fast and easy configuration to optimize image quality.

The visible imager has five user-selectable scene modes with pre-configured settings that optimize the imaging for a variety of applications, including Motion, Low light, and Vibrant. Operators can select different scene modes for day or night situations.

**Video** - MIC IP fusion 9000i 4 | 14


The thermal imager has 12 user-selectable thermal mode options, including White hot, Black hot, Red Light, Softlight, and Sunset.














Examples of visible and thermal color modes

### Recording and storage management

The Bosch Video Recording Manager application can control recording management for the camera. Alternately, the camera can use its embedded local storage and iSCSI targets directly without any recording software.

The camera's embedded local storage (internal EMMC-based memory) can be used for recording "at the edge" or for Automatic Network Replenishment (ANR) to improve the overall recording reliability. At the worst case--full streaming conditions, comprising both visible and thermal image streams, metadata, and audio--up to 4 hours of local storage time is possible.

Furthermore, pre-alarm recording is available to capture details of an incident before the alarm actually occurs.

# **High performance PTZ operations**

The camera has a closed-loop feedback control system using a 15-bit position resolver. This resolver ensures high accuracy coordinates are linked with every pan/tilt position. Because the camera always knows where it is pointed, it will return automatically to its original position even if moved by extremely high winds.

The pan and tilt mechanism of the camera is a ruggedized, spur gear system. The brushless motors directly control the pan and tilt movement using a finely-tuned gear train designed to minimize backlash and support continuous operation without much wear and tear.

With a full 360° continuous rotation pan, 296° tilt control, and super-quick pan (120°/second) and tilt (90°/second) operational speeds, the camera outperforms other cameras in its class.

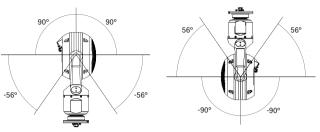


Fig. 1: Tilt range of MIC IP fusion 9000i camera The camera's ability to operate at very slow speeds (<0.2°/second) means it excels at tracking slowmoving objects or objects at a distance. The camera supports 256 pre-positions and two styles of Guard Tours: Preset and Record/Playback. One preset tour has capability for up to 256 consecutive pre-positions and the other with up to 256 user-defined pre-positions. Both offer configurable dwell time between pre-positions. The camera also provides support for two custom recorded tours, which have a combined duration of 30 minutes of movements. The custom tours are recorded macros of an operator's movements, including pan, tilt, zoom, focus and pre-position activities. Operators can play back tours in a continuous manner.

## System integration and ONVIF conformance

The camera conforms to the specifications for ONVIF Profile S, ONVIF Profile G, and ONVIF Profile M. (ONVIF is the acronym for Open Network Video Interface Forum.) For H.265 configuration, the camera also supports Media Service 2, which is part of ONVIF Profile T. Compliance with these standards guarantees interoperability between network video products, regardless of manufacturer. Third-party integrators can easily access the internal feature set of the camera for integration into large projects. For more information, see the Bosch Integration Partner Program (IPP) website (ipp.boschsecurity.com).

#### **Access and Data Security**

Special measures are necessary to ensure the highest level of security for device access and data transport. On initial setup, the camera is only accessible over secure channels. You must set a service-level password in order to access camera functions.

Web browser and viewing client access can be protected using HTTPS or other secure protocols that support state-of-the-art TLS 1.2 protocol with updated cipher suites including AES encryption with 256 bit keys. No software can be installed in the camera, and only authenticated firmware can be uploaded. A three-level password protection with security recommendations allows users to customize device access. Network and device access can be protected using 802.1x network authentication with

**Video** - MIC IP fusion 9000i 5 | 14

EAP/TLS protocol. Superior protection from malicious attacks is guaranteed by the Embedded Login Firewall, on-board Trusted Platform Module (TPM) and Public Key Infrastructure (PKI) support. The advanced certificate handling offers:

- Self-signed unique certificates automatically created when required
- · Client and server certificates for authentication
- · Client certificates for proof of authenticity
- · Certificates with encrypted private keys

# **Regulatory information**

For a full list of all related certifications/standards, refer to the Product Test Reports, available on the online catalog, on the Documents tab of the product page for your device. If the document is unavailable on the product page, contact your sales representative.

Туре	Standard
Emissions	EN 55032 class A FCC: 47 CFR Part 15 B, class A RCM: AS/NZS CISPR 32
Immunity	EN 50130-4 EN 50121-4
Environmental	IEC 60068-2-1 IEC 60068-2-2 IEC 60068-2-30
Safety	EN 60950-22 CAN/CSA C22.2 No. 62368-1-14, Ed. 2 EN 62368-1 UL 62368-1
Marks	UL, CE, WEEE, RCM, EAC*, FCC, RoHS, VCCI, CMiM
ISO Quality Systems	ISO 9001 ISO 14001

<sup>\*</sup> Not available for 9mm models.

Region	Regulatory compliance/quality marks		
Europe	CE		
Global	IEC 62443	Industrial Cyber Security Capability	
USA	UL		
	UL CAP	Cybersecurity Assurance Program	
Great Britain	UKCA		
Japan	VCCI		
Morocco	CMIM		

#### Installation/configuration notes

MIC IP fusion 9000i cameras are available with different housing colors, two thermal imager resolution options, and thermal frame rate options. The last three letters of the model number identify the housing color ("B" (black), "W" (white), or "G" (grey)), the resolution, and the thermal frame rate. In the table below, "x" represents the letter for the housing color.

**Note**: Some models are not available in all regions.

ne rate
9Hz
9Hz
0Hz
0Hz
9Hz
9Hz 0Hz 0Hz

# (i)

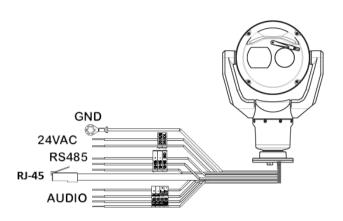
#### **Notice**

All thermal camera models are exportcontrolled by the U.S. Department of Commerce (USDoC). Depending on country of installation and application, an export license may be required. For more information, contact your local Bosch Security Systems Customer Service Center.

The camera has been designed for quick and easy installation, a key feature from Bosch IP video security products.

The camera can be powered using a standard 24 VAC power source and/or by a network-compliant 95W High Power-over-Ethernet (the Bosch version of High PoE). With a 95W High PoE Midspan (NPD-9501-E, sold separately) from Bosch, a single (Cat5e/Cat6e) cable connection provides everything needed to view, power, and control the camera. Using High PoE makes installation easier and more cost effective, as cameras do not require a local power source.

**Video** - MIC IP fusion 9000i 6 | 14



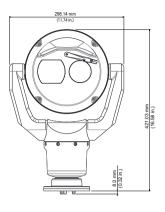
Interfaces for MIC IP fusion 9000i camera

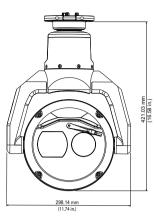
Easy setup is guaranteed by using or Configuration Manager or the web browser built into the camera. Access to all settings, live video, and control functions is available in a user-friendly web page format.

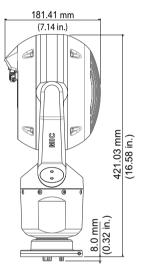
#### Wiring requirements for outdoor installation

- Ethernet cable must use shielded cable such as F/ UTP shielded cable with twisted pairs (often referred to as FTP) or S/UTP braided shield with twisted pairs (often referred to as STP.
- Make sure that the routing of external wiring is through a permanently earthed metal conduit.
- Bosch highly recommends that you use surge/ lightning protection devices (sourced locally) to protect network and power cables and the camera installation site.

## **Dimensional Drawings**







## **Technical specifications**

# Thermal camera core, standard resolution (320 pixels)

Imager	Focal Plane Array (FPA), un-cooled Vanadium Oxide microbolometer
Resolution/Effective Picture Elements	320 x 240
Pixel Pitch	17 μm
Frame rate	<9Hz
Lens	Athermal 19 mm (F1.1)
Field of View (FOV)	16° x 12°
Spectral Response	8 to 14 μm
Thermal Sensitivity (NEDT)	<62mK (at room temperature; Noise Reduction ON)

**Video** - MIC IP fusion 9000i 7 | 14

Focus	Factory-set at infinity
Focus Distance	14 m to ∞ (46 ft to ∞)
Contrast enhancement	On/Off
Gain Level	User-adjustable
Brightness Level	User-adjustable
Noise reduction	On/Off
User-selectable thermal color modes	12

Approximate Performance Range in ideal conditions based on DRI criteria**	Human 1.8 x 0.5 m (5.9 x 1.6 ft)	Object 2.3 x 2.3 m (7.5 x 7.5 ft)
Detection	379 m (1243 ft)	1746 m (5728 ft)
Recognition	95 m (312 ft)	436 m (1430 ft)
Identification	47 m (154 ft)	218 m (715 ft)

<sup>\*\*</sup>For more information, including detection distances using video analytics, refer to the Video Analytics and Lens Calculator.

# Thermal camera core, high resolution (640 pixels)

Imager	Focal Plane Array (FPA), un-cooled Vanadium Oxide microbolometer
Resolution/Effective Picture Elements	640 × 480
Pixel Pitch	17 μm
Frame rate	<9Hz ("VS" models) 30Hz ("VF" models)
Lens	Athermal 9 mm (F1.8) or 50 mm (F1.2)
Field of View (FOV)	9 mm lens: 70° x 52°
	50 mm lens: 12.4° x 9.3°
Spectral Response	8 to 14 μm
Thermal Sensitivity (NEDT)	<72mK (at room temperature; Noise Reduction ON)
Focus	Factory-set at infinity
Focus Distance	9 mm lens: 9 m to ∞ (29.5 ft to ∞)
	50 mm lens: 84 m to ∞ (276 ft to ∞)
Contrast enhancement	On/Off

Gain Level	User-adjustable
Brightness Level	User-adjustable
Noise reduction	On/Off
User-selectable thermal color modes	12

#### 50 mm:

Approximate Perform- ance Range in ideal conditions based on DRI criteria**	Human 1.8 x 0.5 m (5.9 x 1.6 ft)	Object 2.3 x 2.3 m (7.5 x 7.5 ft)
Detection	982 m (3222 ft)	4517 m (14,820 ft)
Recognition	245 m (804 ft)	1129 m (3704 ft)
Identification	123 m (404 ft)	565 m (1854 ft)

#### 9 mm:

Approximate Performance Range in ideal conditions based on DRI criteria**	Human 1.8 x 0.5 m (5.9 x 1.6 ft)	Object 2.3 x 2.3 m (7.5 x 7.5 ft)
Detection	174 m (570 ft)	800 m (2625 ft)
Recognition	43 m (142 ft)	200 m (656 ft)
Identification	22 m (71 ft)	100 m (328 ft)

<sup>\*\*</sup>For more information, including detection distances using video analytics, refer to the Video Analytics and Lens Calculator.

#### Visible camera core

1/2.8-type Exmor R CMOS sensor
1945 x 1097 (2.13 MP)
Full HD (1080p)
30x motorized Zoom 4.3 mm to 129 mm F1.6 to F4.7
2.3° to 64.7°
Automatic with manual override
Automatic with manual override

Video - MIC IP fusion 9000i 8 | 14

Digital Zoom		12x		
Sensitivity (3100K, reflectivity 89%, 1/30, F1.6, 30 IRE)		Color 0.0077 lx	Monochrome 0.0008 lx	
Gain Control		AGC, Fixed		
Aperture Correction		Horizontal and vertical	ıl	
Electronic Shutter S (AES)	peed	1/1 sec to 1/30,000 sec (22 steps)		
Signal-to-Noise Ratio	o (SNR)	>55 dB		
Day/Night switch		Automatic IR cut filter		
White Balance		2000 K to 10,000 K ATW, AWB Hold, Extended ATW, Manual, Sodium Lamp Auto, Sodium Lamp		
Day/Night		Monochrome, Color, Auto		
Intelligent Defog feature		Improves visibility when viewing foggy or other low-contrast scenes.		
High dynamic range (HDR)		120 dB (25/30 fps)		
Sectors / Title	4, 8, 12, or 16 user-selectable, independent Sectors, each with 20 characters per Title			
Privacy Masks	32, individually configurable; maximum 8 per Pre-position; programmable with 3, 4 or 5 corners; selectable color of Black, White, or Gray, as well as an "Auto" option in which the camera selects the most prevalent of the three colors (Black, White, or Gray) in the background scene as the Pattern color.			
Virtual Masks	24 individually configurable Virtual Masks to hide parts of the scene (background motion such as moving trees, pulsating lights, busy roads, etc.) which should not be considered for flow analysis to trigger Intelligent Tracking.			
Pre-positions	256, each with 20 characters per Title			
Guard Tours	Custom Recorded Tours - two (2), total duration 30 minutes:  Pre-position tour - one (1), consisting of up to 256 scenes consecutively, and one (1) customized with up to 256 user-defined scenes			
Supported Languages	English, Czech, Dutch, French, German, Italian, Polish, Portuguese, Russian, Spanish, Japanese, Chinese			

Alarm control	Rules-based logic supports basic and complex pre- defined user-specified commands In its most basic form, a "rule" could define which in- put(s) should activate which output(s).		
Washer Pump Interface	Control functions integrated. Alarm/Washer Interface Unit (MIC-ALM-WAS-24, sold separately) provides electrical interface to user supplied washer pump device.		
Camera status mon- itoring	Integrated sensors monitor operational status such a internal temperature, humidity level, incoming voltage level, vibration, and shock events.		
Diagnostics	Various status conditions are tracked in internal diagnostic log. Critical fault conditions will also be displayed on screen.		
Supported mounting options (with applicable accessories)	Direct to a surface On a wall (Conduit/cables down the wall) On the corner of a wall On a pole		
Image Stabilization	On, Off, Auto		

DORI	DORI definition	Distance to Object			
		WIDE 1X	TELE 30X	Scene width	
Detect	25 px/m	62 m	1913 m	77 m	
	(8 px/ft)	(203 ft)	(6276 ft)	(252 ft)	
Observe	63 px/m	25 m	765 m	31 m	
	(19 px/ft)	(81 ft)	(2510 ft)	(100 ft)	
Recognize	125 px/m	12 m	383 m	15 m	
	(38 px/ft)	(41 ft)	(1255 ft)	(50 ft)	
Identify	250 px/m	6 m	191 m	8 m	
	(76 px/ft)	(20 ft)	(628 ft)	(25 ft)	

# Video content analysis

Analysis type	Intelligent Video Analytics
Configurations	Off / Global VCA / Profiles 1 - 16

		Visible image	Thermal image
Masking		Х	Х
Alarm rules (com- binable)	Any object	Х	Х
Smaste,	Object in field	Х	Х

**Video** - MIC IP fusion 9000i 9 | 14

	Crossing line	Х	Х	Streaming	Four (4) streams: Two (2) configurable streams
	Entering field	Х	Х		in H.264 or H.265 One (1) I-frames-only stream based on first
	Leaving field	Х	Х		stream One (1) M-JPEG Stream
	Loitering	Х	Х		Region of Interest (ROI)
	Following route	Х	Х	Supported Streams	SD 720p
	Counter	Х	Х		1080p D1 4:3 (cropped)
	Condition change	Х	Х		640x480
	Similarity search	Х	Х		1280x1024 (cropped)
	Flow / counter flow	Х	Х	Resolution (H x V)	
	Tampering	Х		1080p HD	1920 x 1080
	Motion+	Х	Х	720p HD	1280 x 720
	Idle object	X		432p SD	768 x 432
	Removed object	X		288p SD	512 x 288
	Crowd density estima-	Х		144p SD	256 x 144
Object filters	B .:			Protocols	IPv4, IPv6, UDP, TCP, HTTP, HTTPS, RTP/RTCP, IGMP V2/V3, ICMP, ICMPv6, RTSP, FTP, ARP,
Object filters	Duration	Х	X		DHCP, APIPA (Auto-IP, link local address), NTP (SNTP), SNMP (V1, V3, MIB-II), 802.1x, DNS, DNSv6, DDNS (DynDNS.org, selfHOST.de, no-ip.com), SMTP, iSCSI, UPnP (SSDP), Diff-Serv (QoS), LLDP, SOAP, CHAP, digest authentication
	Size	X	X		
	Aspect ratio v/h	X	X		
	Speed	Х	X		ucation
	Direction	Х	Х	Ethernet	10BASE-T/100BASE-TX, auto-sensing, half/full duplex, Auto-MDI-X
	Object classes (Upright persons, Bikes, Cars, Trucks)	X	Х	Encryption	TLS 1.0, SSL, DES, 3DES, AES
	Color	X		Ethernet connector	RJ45
Tracking Made	0, 1, 1, 1, (0D)	.,		GOP Structure	IP, IBP, IBBP
Tracking Mode	Standard tracking (2D)	X	Х	Data Rate	H.265, 1080P: 61 kbps to 2.8 Mbps (depending
	3D tracking	X	X		on the scene, the frame rate, and the quality settings) $ \\$
	3D people tracking	Х	Х		H.264: 9.6 kbps to 6 Mbps
	Ship tracking  Museum mode	X	x x	IP Delay (camera only)	30fps: 120ms 60fps: 67ms
Network		X			ONVIF Profile S, ONVIF Profile G, ONVIF Profile M
Standard/Video	com- H.265, H.264 (ISC	)/IEC 14496), M	-JPEG, JPEG	Quality of service (QoS)	
pression				, , , , , , , , , , , , , , , , , , , ,	

Video - MIC IP fusion 9000i 10 | 14

The average typical optimized bitrate in kbits/second for various visible imaging frame rates is shown in the following table:

FPS	1080p		720բ	)
	H.264	H.265	H.264	H.265
60	4200	1649	2600	1249
30	2600	1413	1300	1096
15	2100	1157	1100	902
12	1800	1075	1000	841
5	1250	746	600	597
2	500	407	270	343

Optimized bit rates for thermal image stream will typically average less than 800kbits/second. Actual bitrate may vary depending on the scene complexities and encoding configurations.

## **Access and Data Security**

Password protection	Three-level
Web browser protection type	HTTPS
Firmware updates	Protected with authenticated secure uploads
Trusted Platform Module (TPM)	Supported
Public Key Infrastructure (PKI)	Supported
802.1x network authentication with EAP/TLS	Supports TLS 1.2 with updated cipher suites including AES 256 encryption
802.1x authentication using a RA- DIUS (Remote Authentication Dial In User Service) server	Supported
SSL certificate for use with HTTPS	Supported
AES encryption	Supports independent encryption with 128-bit keys

# **Local Storage**

Recording capacity 16GB of internal EMMC-based memory. Provides local recording for minimum of 4 hours that includes continuous recording at maximum fps of both visible and thermal image streams, metadata, and audio.

Additional functions	
Video authentication	Off / Watermark / MD5 / SHA-1 / SHA-256

Additional functions	
Display Stamping	Name, Time, Pre-position title, Sector title, Compass/telemetry, Lens zoom factor, Alarm message, Custom Logo bitmap
Pixel Counter	Selectable area
Live image indicator	On/Off

#### **PTZ Functions**

Drive Unit	Brushless, integral pan/tilt motor drive
Supported mounting orientation	Upright Inverted
Pan Range	360° continuous rotation
Tilt Angle	292°
Tilt Range	Upright unit: -56° to +90° Inverted unit: -90° to +56°
Variable Pan Speed	0.2°/second to 120°/second
Variable Tilt Speed	0.2°/second to 90°/second
Intelligent Tracking Speed	4°/second to 120°/second
Pre-position Speed	Maximum 120°/second
Pre-position Accuracy	0.05° (typical)
Proportional Pan / Tilt to Zoom	Yes
Audible Noise	<65 dB

# **Electrical**

Input Voltage	24 VAC, 50/60 Hz, and/or High Power over Ethernet 56VDC nominal
Current Consumption	4.0A (24 VAC) 1.5A (High PoE)
Power Consumption (typical) (Includes in- tegrated heater, de- froster, and fan)	72W (24 VAC) 72W (High PoE)
High PoE	95W High Power over Ethernet (Requires NPD-9501-E midspan from Bosch (sold separately).); 56VDC

**Video** - MIC IP fusion 9000i 11 | 14

Redundant configura-	Connect both High PoE Midspan and a separate	Environmental			
tion	24 VAC power source. If either the High PoE or 24 VAC power source fails, the camera seamlessly transitions over to use the remaining power source.	Ingress Protection Rating/ Standard		IP68 / Type 6P (dust and immersion) when installed on a MIC-DCA or on a MIC wall mount	
Surge protection	Built-in surge protection for power, data, and network interfaces			IP67 (moisture and dust) rating on connectors in the base of the camera when using the IP67 Connector Kit (MIC-9K-IP67-5PK), which is also required when using non-Bosch mounts	
Communications	s / Software Control			IP66 (directed spray) when installed on a	
Camera Setup/Control	Via Internet Explorer web browser version 7.0 or later, Bosch Configuration Manager, BVMS			MIC-DCA or on a MIC wall mount	
	(BVMS), Bosch Video Security Client (VSC), or support for third party software	External Mechanical I (IK Code or Impact ra		IK10 (excluding windows)	
Supported Serial Protocols	Bosch OSRD, Pelco D/P, Forward Vision, Cohu. Requires separate eLicense installation.	Operating temperatur	re	-40 °C to +65 °C (-40 °F to +149 °F)	
Cloud-based services	different accounts. Accounts can address FTP servers or cloud-based storage facilities. Alarm			4 °C to +74 °C (-30 °F to +165 °F) for 15 ours	
	events can be set up to trigger an e-mail or SMS notification.			-40 °C (-40 °F) (Requires 60-minute warm-up prior to PTZ	
Firmware upload	Completed over network using built-in web browser or from Bosch Configuration Manager			operations.)	
User Connections		Storage Temperature	!	-40 °C to +70 °C (-40 °F to +158 °F)	
Accessory Interface/ RS-485, simplex, user-selectable baud rate or		Humidity		0 to 100%	
Control Data	auto-baud Used to communicate with optional Alarm/ washer interface box (MIC-ALM-WAS-24) or with	Wind Load		160 km/h (100 mph) (sustained) 241 km/h (150 mph) (gusts)	
	Bosch OSRD, Pelco P/D, Forward Vision, and Cohu serial protocols.	Effective Projected Area (EPA)		Camera: 0.0910 m² / 0.98 ft² Camera and sunshield: 0.0929 m² / (1.00) ft²	
Power, network	Ethernet High PoE (95 W)			MIC Wall Mount: 0.0483 m <sup>2</sup> / 0.52 ft <sup>2</sup>	
	RJ45 10/100Base-Tx, male connector; Female-to-female RJ45 coupler included	Vibration		EC 60068-2-6, Test Fc: Vibration (sinusoidal), LOm/s² (1.0g) Sinusoidal vibration test IAW MIL-STD-167-1A	
Power, pigtail	24 VAC (nominal)		Si		
Chassis ground	Ground wire with connector lug			C 60068-2-27, Test Ea: Shock, 45g, 6ms Half ne Impulse	
Audio		Construction			
Compression	G.711, AAC, and L16 (live and recording)		401	000 404	
Signal-to-Noise Ratio (SNR)	Audio-in: 47 dBA (A-weighting) Audio out: 50 dBA (A-weighting)	Dimensions (W x H x 421 mm x 298 mm x 181 mm D) (11.74 in. x 16.58 in. X 7.14 in.)		4 in. x 16.58 in. X 7.14 in.)	
Mode	Two-way, full duplex audio communication	Weight	9.0 kg	g (19.7 lb)	
User connections	Line in: 15k ohm typical, 1.0Vrms, max	Window		ilicate glass (optical) anium (thermal)	
	Line out: 0.8Vrms at 12K ohm, typical	Construction Mater-	Cast s	solid aluminum	

ial

Video - MIC IP fusion 9000i 12 | 14

Window Wiper	Integrated, long-life silicone wiper
Heater	Integrated
Fan	Integrated
Defroster	Embedded in optical and thermal windows, with deicing capability
Sunshield (to minimize sun loading in hot climates)	Optional; sold separately
Standard Finish	Chromate-based surface treatment with powder coat paint, sand finish
Standard Colors	Black (RAL 9005), White (RAL 9010), Grey (RAL 7001), Desert (Some colors may not be available in some regions.)

#### **Ordering information**

#### MIC-9502-Z30BQS PTZ thermal QVGA-19mm 2MP 30x 9Hz, black

Ruggedized dual thermal/visible PTZ camera. 30x visible zoom. Thermal imager with standard resolution (320x240 pixels), <9 Hz frame rate, and 19 mm lens. Black housing color.

NDAA compliant

Order number MIC-9502-Z30BQS

### MIC-9502-Z30WQS PTZ thermal QVGA-19mm 2MP 30x 9Hz, white

Ruggedized dual thermal/visible PTZ camera. 30x visible zoom. Thermal imager with standard resolution (320x240 pixels), <9 Hz frame rate, and 19 mm lens. White housing color.

NDAA compliant

Order number MIC-9502-Z30WQS

# MIC-9502-Z30GQS PTZ thermal QVGA-19mm 2MP 30x

Ruggedized dual thermal/visible PTZ camera. 30x visible zoom. Thermal imager with standard resolution (320x240 pixels), <9 Hz frame rate, and 19 mm lens. Grey housing color.

NDAA compliant

Order number MIC-9502-Z30GQS

#### MIC-9502-Z30BVS PTZ thermal VGA-50mm 2MP 30x 9Hz. black

Ruggedized dual thermal/visible PTZ camera.30x visible zoom. Thermal imager with high resolution (640x480 pixels), <9 Hz frame rate, and 50 mm lens.

Black housing color.

NDAA compliant

Order number MIC-9502-Z30BVS

### MIC-9502-Z30WVS PTZ thermal VGA-50mm 2MP 30x 9Hz, white

Ruggedized dual thermal/visible PTZ camera.30x visible zoom. Thermal imager with high resolution (640x480 pixels), <9 Hz frame rate, and 50 mm lens.

White housing color.

NDAA compliant

Order number MIC-9502-Z30WVS

### MIC-9502-Z30BVF PTZ thermal VGA-50mm 2MP 30x 30Hz, black

Ruggedized dual thermal/visible PTZ camera. 30x visible zoom. Thermal imager with high resolution (640x480 pixels), 30 Hz frame rate, and 50 mm lens. Black housing color.

NDAA compliant

Order number MIC-9502-Z30BVF

### MIC-9502-Z30WVF PTZ thermal VGA-50mm 2MP 30x 30Hz, white

Ruggedized dual thermal/visible PTZ camera. 30x visible zoom. Thermal imager with high resolution (640x480 pixels), 30 Hz frame rate, and 50 mm lens. White housing color.

NDAA compliant

Order number MIC-9502-Z30WVF

# MIC-9502-Z30GVF PTZ thermal VGA-50mm 2MP 30x

Ruggedized dual thermal/visible PTZ camera, 30x visible zoom. Thermal imager with high resolution (640x480 pixels), 30 Hz frame rate, and 50 mm lens. Grey housing color.

NDAA compliant

Order number MIC-9502-Z30GVF

# MIC-9502-Z30BVF9 PTZ thermal VGA-9mm 2MP 30x 30Hz, black

Ruggedized dual thermal/visible PTZ camera. 30x visible zoom. Thermal imager with high resolution (640x480 pixels), 30 Hz frame rate, and 9 mm lens. Black housing color.

NDAA compliant

Order number MIC-9502-Z30BVF9

#### MIC-9502-Z30WVF9 PTZ thermal VGA-9mm 2MP 30x 30Hz, white

Ruggedized dual thermal/visible PTZ camera. 30x visible zoom. Thermal imager with high resolution (640x480 pixels), 30 Hz frame rate, and 9 mm lens. White housing color.

NDAA compliant

Order number MIC-9502-Z30WVF9

### MIC-9502-Z30GVF9 PTZ thermal VGA-9mm 2MP 30x 30Hz, gray

Ruggedized dual thermal/visible PTZ camera. 30x visible zoom. Thermal imager with high resolution (640x480 pixels), 30 Hz frame rate, and 9 mm lens. Grey housing color.

NDAA compliant

Order number MIC-9502-Z30GVF9

Video - MIC IP fusion 9000i 13 | 14

### MIC-9502-Z30BVS9 PTZ thermal VGA-9mm 2MP 30x 9Hz. black

Ruggedized dual thermal/visible PTZ camera. 30x visible zoom. Thermal imager with high resolution (640x480 pixels), <9 Hz frame rate, and 9 mm lens. Black housing color.

NDAA compliant

Order number MIC-9502-Z30BVS9

### MIC-9502-Z30WVS9 PTZ thermal VGA-9mm 2MP 30x 9Hz, white

Ruggedized dual thermal/visible PTZ camera. 30x visible zoom. Thermal imager with high resolution (640x480 pixels), <9 Hz frame rate, and 9 mm lens. White housing color.

NDAA compliant

Order number MIC-9502-Z30WVS9

#### EWE-VG4PS2-IW 12 mths wrty ext VG4-A-PSu2

12 months warranty extension Order number EWE-VG4PS2-IW

#### **Accessories**

#### NPD-9501-E Midspan 95W 1 port outdoor

95 W outdoor PoE midspan for AUTODOME and MIC cameras

Order number NPD-9501-E

#### VG4-A-PSU1 PSU, 120VAC, for AUTODOME, MIC7000

Power supply for AUTODOME 7000, MIC IP cameras without illuminators.

120VAC in, 24VAC out Order number VG4-A-PSU1

#### VG4-A-PSU2 Power supply, 230VAC, AUTODOME, MIC7000

Power supply for AUTODOME 7000, MIC IP cameras without illuminators.

230VAC in, 24VAC out Order number VG4-A-PSU2

#### MIC-ALM-WAS-24 Interface box, alarm, washer pump, 24VAC

Order number MIC-ALM-WAS-24

# MIC-DCA-HB Deep conduit mount, M25 holes, black

DCA mount for MIC7000 family and MIC IP fusion 9000i cameras. Aluminum. Two M25 holes for conduit/cable glands.

Black (RAL 9005) color. Order number MIC-DCA-HB

### MIC-DCA-HBA Deep conduit mount, M25 holes, black

DCA mount for MIC7000 and MIC IP fusion 9000i cameras. Aluminum. Two M25 holes for conduit/cable glands. Includes an conduit adapter (male M25 to female 3/4" NPT). Available in specific regions only. Black (RAL 9005) color.

Order number MIC-DCA-HBA

# MIC-DCA-HW Deep conduit mount, two M25 holes,

DCA mount for MIC7000 family and MIC IP fusion 9000i cameras. Aluminum. Two M25 holes for conduit/cable glands.

White (RAL 9010) color. Order number MIC-DCA-HW

#### MIC-DCA-HWA Deep conduit mount, M25 holes, white

DCA mount for MIC7000 and MIC IP fusion 9000i cameras. Aluminum. Two M25 holes for conduit/cable glands. Includes an conduit adapter (male M25 to female 3/4" NPT). Available in specific regions only. White (RAL 9010) color.

Order number MIC-DCA-HWA

# MIC-DCA-HG Deep conduit mount, two M25 holes,

DCA mount for MIC7000 family and MIC IP fusion 9000i cameras. Aluminum. Two M25 holes for conduit/cable glands.

Grey (RAL 7001) color.

Order number MIC-DCA-HG

# MIC-DCA-HGA Deep conduit mount, M25 holes, grey

DCA mount for MIC7000 and MIC IP fusion 9000i cameras. Aluminum. Two M25 holes for conduit/cable glands. Includes an conduit adapter (male M25 to female 3/4" NPT). Available in specific regions only. Grey (RAL 7001) color.

Order number MIC-DCA-HGA

#### MIC-WMB-BD Wall mount bracket, black

Wall mount bracket, black sand finish (RAL9005) Order number MIC-WMB-BD

#### MIC-WMB-WD Wall mount bracket, white

Wall mount bracket, white sand finish (RAL9010)

Order number MIC-WMB-WD

## MIC-WMB-MG Wall mount for rugged PTZ camera, grev

Wall Mount Bracket.

Grev (RAL 7001) color. Sand finish.

Order number MIC-WMB-MG

# MIC-PMB Pole mount bracket

Pole mount bracket (includes 2 x 455 mm stainless steel banding straps for pole diameters 75 to 145 mm) Order number MIC-PMB

# MIC-CMB-BD Corner mount bracket, black

Corner mount bracket, black sand finish (RAL9005) Order number MIC-CMB-BD

## MIC-CMB-WD Corner mount bracket, white

Corner mount bracket, white sand finish (RAL9010) Order number MIC-CMB-WD

# MIC-CMB-MG Corner mount bracket, grey sand

Corner mount bracket.

Grey (RAL 7001) color. Sand finish.

Order number MIC-CMB-MG

#### MIC-SPR-BD Wall mount spreader plate, black sand

Aluminum spreader plate suitable for brickwork surface mounting, black sand finish (RAL9005)

Order number MIC-SPR-BD

#### MIC-SPR-WD Wall mount spreader plate, white sand

Aluminum spreader plate suitable for brickwork surface mounting, white sand finish (RAL9010)

Order number MIC-SPR-WD

## MIC-SPR-MG Wall mount spreader plate, grey sand

Aluminum spreader plate suitable for brickwork surface mounting.

Grey (RAL 7001) color. Sand finish.

Order number MIC-SPR-MG

**Video** - MIC IP fusion 9000i 14 | 14

#### MIC-SCA-BD Shallow conduit adapter, black sand

Shallow conduit adapter for a MIC-WMB, a MIC-PMB, or a MIC-SPR, black sand finish (RAL9005)

Order number MIC-SCA-BD

## MIC-SCA-WD Shallow conduit adapter, white sand

Shallow conduit adapter for a MIC-WMB, a MIC-PMB, or a MIC-SPR mount, white sand finish (RAL9010)

Order number MIC-SCA-WD

# MIC-SCA-MG Conduit adapter, shallow, grey sand

Shallow conduit adapter for a MIC-WMB, a MIC-PMB, or a MIC-SPR.

Grey (RAL 7001) color. Sand finish.

Order number MIC-SCA-MG

# MIC-M25XNPT34 Adapter, M25 to 3/4"NPT, stainless steel

Stainless Steel M25 to ¾" NPT thread adapter Order number **MIC-M25XNPT34** 

# MIC-9K-SNSHLD-W Sunshield thermal PTZ camera, white

Sunshield kit for MIC IP fusion 9000i cameras, white color. Recommended for use with white color MIC IP fusion 9000i cameras installed in locations with high sun load.

Order number MIC-9K-SNSHLD-W

# MIC-9K-IP67-5PK Connector kit thermal PTZ IP67 Spieces

Kit that gives IP67-rated protection from dust and moisture for some MIC IP cameras. 5-pack, white. Order number **MIC-9K-IP67-5PK** 

#### MIC-WKT-IR Washer kit, MIC IR

Washer kit for MIC IP starlight 7000i and MIC IP fusion 9000i camera models

Order number MIC-WKT-IR

#### **Software Options**

#### MVS-FCOM-PRCL License key for serial protocol

Serial Protocol Software License (e-license) for IP Cameras

Order number MVS-FCOM-PRCL

#### **Services**

# EWE-MIC9IFF-IW 12 mths full wrty ext MIC 9000i Fusion

12 months warranty extension Order number **EWE-MIC9IFF-IW** 

#### Represented by:

Europe, Middle East, Africa: Bosch Security Systems B.V. P.O. Box 80002 5600 JB Eindhoven, The Netherlands www.boschsecurity.com/xc/en/contact/ www.boschsecurity.com

Germany: Bosch Sicherheitssysteme GmbH Robert-Bosch-Platz 1 D-70839 Gerlingen www.boschsecurity.com North America: Bosch Security Systems, LLC 130 Perinton Parkway Fairport, New York, 14450, USA www.boschsecurity.com Asia-Pacific:
Robert Bosch (SEA) Pte Ltd, Security Systems
11 Bishan Street 21
Singapore 573943
www.boschsecurity.com/xc/en/contact/
www.boschsecurity.com/