Condulet EAB conduit outlet boxes with covers

CI. I, Div. 1 & 2, Groups A, B, C, D CI. II, Div. 1, Groups E, F, G CI. II, Div. 2, Groups F, G CI. III NEMA 3, 4, 7ABCD, 9EFG Explosionproof
Dust-ignitionproof
Raintight
Wet Locations

Applications:

EAB conduit outlet boxes are installed in conduit systems within hazardous areas to:

- Provide protection against exterior explosion where acetylene, hydrogen and other hazardous gases are present
- Protect conductors in threaded rigid conduit
- · Act as pull and splice boxes
- · Interconnect lengths of conduit
- · Change conduit direction
- Provide access to conductors for maintenance and future system changes

Features:

EAB conduit outlet boxes have:

- Five different hub configurations
- Taper threaded hubs to provide ground continuity
- Smooth integral hub bushing to protect conductor insulation when pulling
- · Threaded cover openings
- Surface covers furnished with boxes
- Neoprene o-ring gasket and green ground screw are both standard
- Four standard mounting pads, except for FARY
- · Cover threads are 16 pitch
- Internal green ground screw #10

Certifications and compliances:

NEC/CEC:

- Class I, Divisions 1 & 2, Groups A, B, C, D
- Class II, Division 1, Groups E, F, G
- Class II, Division 2, Groups F, G
- Class III

UL standard:

• UL1203

CSA standard:

• C22.2 No. 30

Standard materials:

- Bodies Feraloy iron alloy
- Covers copper-free aluminum

Standard finishes:

- Feraloy electrogalvanized and aluminum acrylic paint
- Aluminum natural

Size ranges:

- Hub ½" to 1"
- Cover opening 3" diameter

Available in copper-free aluminum. To order, add suffix 'SA' to end of catalog number.

BEAB0687 is listed for Groups C and D only.

Options:

| Description | Suffix |
|--|--------|
| Bodies – copper-free aluminum | SA |
| Covers – Feraloy iron alloy | . WOD |
| Electrogalvanized and aluminum acrylic pfinish | paint |
| Corro-free epoxy powder coat | S752 |

Ordering information: EABC



| Hub size | Cat. # |
|----------|--------|
| 1/2" | EABC16 |
| 3/4" | EABC26 |
| _1" | EABC36 |

EABT



| Hub size | Cat. # |
|----------|--------|
| 1/2" | EABT16 |
| 3/4" | EABT26 |
| 1" | ЕАВТЗ6 |

EABL



| Hub size | Cat. # | |
|----------|--------|---|
| 1/2" | EABL16 | _ |
| 3/4" | EABL26 | |
| 1" | EABL36 | |
| | | |

EABX



| Hub size | Cat. # |
|----------|-----------------|
| 1/2" | EABX16 @ |
| 3/4" | EABX26 |
| 1" | EABX36 |

EABY



| Hub size | Cat. # |
|----------|--------|
| 1/2" | EABY16 |
| 3/4" | EABY26 |

Replacement cover



| Size | Cat. # |
|------|--------|
| 3" | EAB06 |

Replacement o-ring gasket



| Description | Cat. # |
|--------------------|----------|
| Replacement o-ring | GASK1151 |

Fixture cover Union hub type

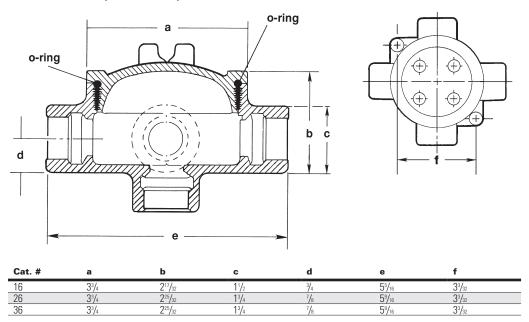


| Cover opening dia. | Fixt. stem size | Cat. # |
|--------------------|-----------------|------------------|
| 3" | 3/4" | EAB0687 © |



Condulet EAB conduit outlet boxes

Dimensions (in inches):



Ordering information – factory installed terminal block ordering guide:

DIN rail mounted terminal blocks

Electrical specifications: 30A, 150V, AWG 26-10

| Cat. # | Description |
|--------|---|
| DIN12 | DIN rail mounted, 2 terminal blocks EAB (shapes C, X, T, L) Form 6 cover diameter opening |
| DIN13 | DIN rail mounted, 3 terminal blocks EAB (shapes C, X, T, L) Form 6 cover diameter opening |
| DIN14 | DIN rail mounted, 4 terminal blocks EAB (shapes C, X, T, L) Form 6 cover diameter opening |



Direct mounted terminal blocks

Electrical specifications: 30A, 300V, AWG 26-10

| Cat. # | Description |
|--------|--|
| TB14 | Direct mounted terminal block, 4 terminal blocks EAB (shapes C, X, T, L) Form 6 cover diameter opening |
| TB16 | Direct mounted terminal block, 6 terminal blocks EAB (shapes C, X, T, L) Form 6 cover diameter opening |





Condulet EAB ATEX conduit outlet boxes with covers

CI. I, Div. 1 & 2, Groups A, B, C, D CI. II, Div. 1 & 2, Groups E, F, G II 2 G EEx d IIC T5 PTB 05 ATEX 1052 Type 4 Enclosure; IP66 Explosionproof
Dust-ignitionproof
Raintight
Wet Locations

Applications:

EAB ATEX conduit outlet boxes are installed in conduit systems within hazardous areas to:

- Provide protection against exterior explosion where acetylene, hydrogen and other hazardous gases are present
- Protect conductors in threaded rigid conduit
- Act as pull and splice boxes
- Interconnect lengths of conduit
- · Change conduit direction
- Provide access to conductors for maintenance and future system changes

Features:

EAB ATEX conduit outlet boxes have:

- Two different hub configurations
- Taper threaded hubs to provide ground continuity
- Smooth integral hub bushing to protect conductor insulation when pulling
- Threaded cover openings
- Surface covers furnished with boxes
- Neoprene o-ring gasket and green ground screw are both standard
- · Cover threads are 16 pitch
- Internal green ground screw #10

Certifications and compliances:

NEC/CEC:

- Class I, Divisions 1 & 2, Groups A, B, C, D
- · Class II, Divisions 1 & 2, Groups E, F, G
- Class III
- II 2 G EEx d IIC T5
- PTB 05 ATEX 1052
- Enclosure Type 4, IP66

UL standard:

UL1203

CSA standard:

• cUL Listed to CSA standard: C22.2 No. 30

Standard materials:

- Bodies Feraloy iron alloy or copper-free aluminum
- Covers copper-free aluminum

Standard finishes:

- Feraloy electrogalvanized and aluminum acrylic paint
- Aluminum natural

Options:

Size ranges:

- Hub ½" to 1"
- Cover opening 3" diameter

Ordering information:

EABX



| size | Body material | Cat. # |
|------|---------------|----------------|
| 1/2" | Feraloy iron | EABX16 ATEX |
| 3/4" | Feraloy iron | EABX26 ATEX |
| 1" | Feraloy iron | EABX36 ATEX |
| 1" | Copper-free | EABX36 SA ATEX |
| 1 | aluminum | EABA36 SA ATEX |

EABY

Hub



| | size | Body material | Cat. # |
|---|------|---------------|-------------|
| - | 1/2" | Feraloy iron | EABY16 ATEX |
| | 3/4" | Feraloy iron | EABY26 ATEX |
| - | | | |

Replacement cover



| Size | Cat. # |
|------|--------|
| 3" | EAB06 |

Replacement o-ring gasket



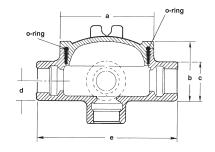
| Description | Cat. # | | |
|--------------------|----------|--|--|
| Replacement o-ring | GASK1151 | | |

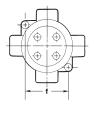
Fixture cover Union hub type



| Cover opening dia. | Fixt. stem size | Cat. # |
|--------------------|--------------------|---------|
| 3" | 3/4" | EAB0687 |

Dimensions (in inches):





| Cat. # | а | b | С | d | е | f |
|--------|------|--------|------|-----|-------|-------|
| 16 | 33/4 | 217/32 | 11/2 | 3/4 | 55/16 | 33/32 |
| 26 | 33/4 | 225/32 | 13/4 | 7/8 | 59/16 | 33/32 |
| 36 | 33/4 | 225/32 | 13/4 | 7/8 | 59/16 | 33/32 |