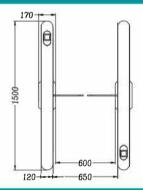
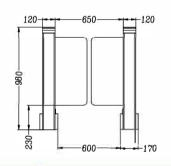
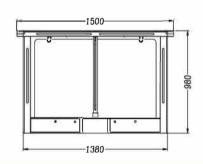


Product Size







Parameters

Material	1.2mm SUS304
Size	1500×120×980mm
Sensor pairs	6
Pass rate	35p/m
Pass width	600~900mm
Input voltage	100 V ~240 V
Motor type	24V DC Brushless Motor
Environment	-20~+70℃
Motor power	30K 40W
Input signal	Dry contact/RS485

Functions & Features

- Reasonable and reliable design, low noise, smooth operation and long service life;
- With function of opening doors automatically under power-off state to meet the need of fire-fighting passage;
- With functions of anti-tail, anti-reverse pass and so on;
- Card can be set "with memory" or "without memory" functions;
- With automatic reset function, i.e. after having access to the gate, the gate automatically restores to the locked state if not pass within the time set;
- With infrared anti-clip function (anti-clip when gate is open or running);
- Compatible with IC, ID card, scanning and face recognition,etc.
- Two modes of operation are available: open or closed.
- Various working modes are available, including two-way card reading and one-way card reading,etc.



