







PRODUCT LEAFLET

CLEAN AIR SOLUTIONS BY PENTAIR GOYEN MECAIR

Pentair is the global leader in reliable components, from pulse jet valves and pulse cleaning controllers through to certified engineered header tank solutions with or without full immersion valves. Since 1935, through our globally recognized brands Goyen and Mecair, we have provided engineering partnerships to some of the world's leading dust collector manufacturers.

Our valves deliver the most powerful air pulse. These diaphragm valves are designed for baghouses in which reverse pulse jet systems clean the filters, including all bag filters, cartridge filters, envelope filters, ceramic filters and sintered metal fiber filters.

Their tough and reliable design has led to their use in high-performance systems around the world to control the dispersion of noxious substances, improve indoor air quality in workplaces, or prevent harmful dust emissions. Advanced technology makes them suitable for demanding industries and processes, including:

- cement production
- mining applications
- silo and conveyor systems, bulk goods handling
- general industrial dust collection
- improving indoor workplace air quality
- preventing harmful emissions
- in the power industry, protecting boilers and gas turbines from dust particles

With quality being one of core strengths we are accredited with CSA, UL, CE, ATEX and ISO 9001, and our focus on environmental solutions means that we are ISO14001 accredited.

We support this process through our specialised software GOCO as part of our consultation and provide additional performance testing and modelling using computational fluid dynamics to ensure we:

- eliminate risk in your systems
- minimise your operating costs
- increase your filter life

Goyen and Mecair's advanced application expertise, along with our wide product range and global reach, has allowed us to maintain our valuable long-term customer partnerships based on innovation, experience and engineering trust.



VNA25C-50



VNA25C-100



VNA45C-50



VNA45C-100



VN-45-PC-50



VN-25-PC-50



PRODUCT LEAFLET

GOCO is your filter cleaning system software design tool. GOCO encapsulates decades of filter cleaning expertise and delivers it into your particulate filter system design on demand.

GOCO. YOUR COMPETITIVE ADVANTAGE

We support this process through GOCO, consultation and additional performance testing and modelling using computational fluid dynamics.

ELIMINATE RISK

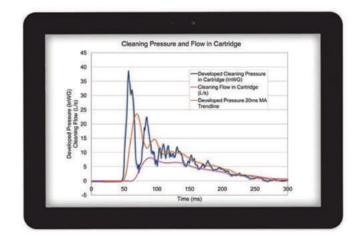
- Make the system more robust against changing dust loads.
- Reduce risk of system failure.

MINIMISE OPERATING COSTS

- Reduce compressor demand.
- Pulse noise reduction.
- Optimise filter cleaning operation.

INCREASE FILTER LIFE

- Improve scrubbing efficiency.
- Reduce pulse rate to clean filters on dP.
- Increase filter life reduce maintenance frequency.



30% more cleaning flow



Collector performance -30% manifold pressure



Reducing collector build cost

APS CONTROL

GOYEN - GOCO NOZZLE PLC (1" AND 11/2" PIPE)

BLOWTUBE NOZZLES AND CARTRIDGE CLEANING CONES

PRODUCT LEAFLET



INSTALLATION

For best performance, H=(\emptyset Filter – 48)/0.353 (mm) or H=(\emptyset Filter – 1.88)/0.353 (inches). Prepare \emptyset 22 mm (\emptyset 0.866") hole in the blowtube for VN-25PC-50 and prepare \emptyset 26 mm (\emptyset 1.023") hole in the blowtube for VN-45PC-50.



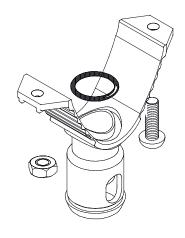
DIMENSIONS IN MM (AND INCHES)

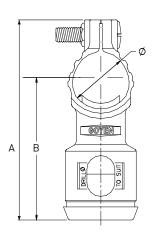
MODEL	А	В	С
VN25PC-50	110 mm [4.33"]	76 mm [3.00"]	33 mm [1.32"]
VN45PC-50	126 mm [4.97"]	84 mm [3.29"]	48 mm [1.90"]

Nozzles must be drilled to required orifice size before installation. Ensure O-ring is in place when fitting nozzle to pipe.

DESCRIPTION

Goyen's range of plastic nozzles measurably increase developed pressures in filters during reverse pulsecleaning by balancing the flow through all holes along the blowtube, ensuring that the pulse jet is directed fully into the filters, and minimising the pressure drop through the blowtube holes. Goyen's nozzles ensure effective cleaning is achieved at An/Ap (total blowtube hole area/blowtube cross-sectional area) values up to 1.5, extracting maximum pulse performance from the diaphragm valves. Typical systems not using the GOCO nozzle perform at 0.5 to 0.8.





SUITABLE FOR

1"and 1.5" pipe diameters in reverse pulse jet filter cleaning applications and its variations including bag filters and cartridge filters. Plastic nozzles are not suitable for high ambient temperature applications above 80°C (176°F).

ORDER CODE AND CHARACTERISTICS

ORDER CODE	VN-25-PC-50	VN-45-PC-50
Suitable for pipe Ø	1" (schedule 40)	1.5" (schedule 40)
Nominal pipe external Ø mm (inches)	33 (1.32)	48 (1.90)
Temperature range °C (°F)	-40 (-40) to 80 (176)	-40 (-40) to 80 (176)
Material	PA-6	PA-6
Unit mass kg (lb)	0.060 (0.13)	0.065 (0.14)
Pipe hole Ø to accept nozzle mm (inches)	22.0 (0.866)	26.0 (1.023)

Nozzle sizes can be optimised using Goyen's GOCO software. Contact your local Goyen representative.

^{*} Please Note: Not intended for use in Gas Turbine applications.



GOYEN - GOCO NOZZLE SCREW IN (3/4" AND 1" PIPE)

BLOWTUBE NOZZLES AND CARTRIDGE CLEANING CONES

PRODUCT LEAFLET

DESCRIPTION

Goyen's range of plastic screw-in nozzles measurably increase developed pressures in filters during reverse pulse cleaning by balancing the flow through all holes along the blowtube, ensuring that the pulse jet is directed fully into the filters, and minimising the pressure drop through the blowtube holes.

Goyen's nozzles ensure effective cleaning is achieved at An/Ap (total blowtube hole area/ blowtube cross-sectional area) values up to 1.5, extracting maximum pulse performance from the diaphragm valves. Systems not using the Goco nozzle perform at 0.5 to 0.8.

INSTALLATION

For best performance, $H=(\emptyset \text{ Filter} - 48)/0.353 \text{ (mm)}$ or $H=(\emptyset \text{ Filter} - 1.88)/0.353 \text{ (inches)}$. Nozzles must be drilled to appropriate orifice size before installation.

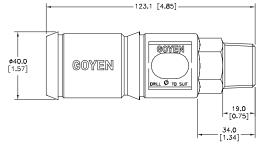


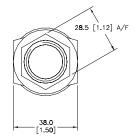
DIMENSIONS IN MM (AND INCHES)

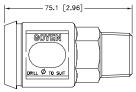
SUITABLE FOR

3/4" and 1" pipe diameters in reverse pulse jet filter cleaning applications and its variations including bag filters and cartridge filters. Plastic nozzles are not suitable for high ambient temperature applications above 80°C (176°F). These nozzles are designed to be screwed directly into the threaded outlet of a 'T' series dust collector valve, or into threaded sockets welded to blowtubes.

* Please Note: Not intended for use in Gas Turbine applications.







ORDER CODE AND CHARACTERISTICS

ORDER CODE	CONNECTION SIZE MM (INCHES)	THREAD TYPE	BARREL LENGTH MM (INCHES)	UNIT MASS KG (LB)	MATERIAL	TEMPERATURE RATING °C (°F)
VN20SPN-50	20 (3/4)	NPT	56 (2.2)	0.040 (0.09)	PA-6	-40 (-40) to 80 (176)
VN20SPR-50	20 (3/4)	R	56 (2.2)	0.040 (0.09)	PA-6	-40 (-40) to 80 (176)
VN20SPN-100	20 (3/4)	NPT	104 (4.1)	0.065 (0.14)	PA-6	-40 (-40) to 80 (176)
VN20SPR-100	20 (3/4)	R	104 (4.1)	0.065 (0.14)	PA-6	-40 (-40) to 80 (176)
VN25SPN-50	25 (1)	NPT	56 (2.2)	0.040 (0.09)	PA-6	-40 (-40) to 80 (176)
VN25SPR-50	25 (1)	R	56 (2.2)	0.040 (0.09)	PA-6	-40 (-40) to 80 (176)
VN25SPN-100	25 (1)	NPT	104 (4.1)	0.065 (0.14)	PA-6	-40 (-40) to 80 (176)
VN25SPR-100	25 (1)	R	104 (4.1)	0.065 (0.14)	PA-6	-40 (-40) to 80 (176)

Nozzle sizes can be optimised using Goyen's GOCO software. Contact your local Goyen representative.

APS CONTROL

GOYEN - GOCO NOZZLE ALUMINIUM (1" AND 11/2" PIPE)

BLOWTUBE NOZZLES AND CARTRIDGE CLEANING CONES

PRODUCT LEAFLET



VNA25C-50



VNA25C-100



VNA45C-50



VNA45C-100



AL25-B, AL25-BD#, AL45-BD#



REG-#

SUITABLE FOR

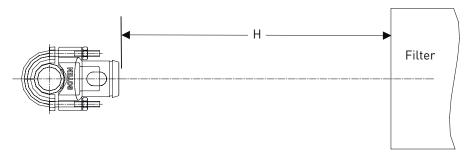
1" and 1.5" pipe diameters in reverse pulse jet filter cleaning applications and its variations including bag filters, cartridge filters, ceramic filters, and sintered metal fibre filters.

* Please Note: Not intended for use in Gas Turbine applications.

INSTALLATION

For best performance, $H=(\emptyset \text{ Filter} - 48)/0.353 \text{ (mm)}$ or $H=(\emptyset \text{ Filter} - 1.88)/0.353 \text{ (inches)}$.

Prepare Ø 20–21 mm (Ø 0.78-0.83") hole in the blowtube for VNA-25C and prepare Ø 27–28 mm (Ø 1.06-1.10") hole in the blowtube for VNA-45C.

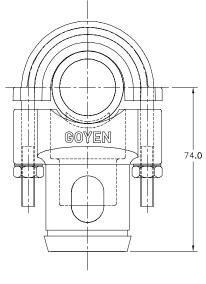


DIMENSIONS IN MM (AND INCHES)

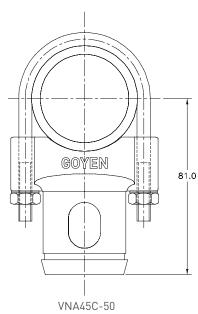
ITEM	MASS KG (LB)	ITEM	MASS KG (LB)
VNA25C-50	0.175 (0.366)	VNA25C-100	0.220 (0.485)
VNA45C-50	0.160 (0.353)	VNA45C-100	0.205 (0.452)
AL25-B/BD# & AL45-B/BD#	0.055 (0.121)	REG-#	0.020 (0.044)

Goyen's range of

Goyen's range of nozzles measurably increase developed pressures in filters during reverse pulse cleaning by balancing the flow through all holes along the blowtube, ensuring that the pulse jet is directed fully into the filters, and minimising the pressure drop through the blowtube holes. Goyen's nozzles ensure effective cleaning is achieved at An/Ap (total blowtube hole area/blowtube cross-sectional area) values up to 1.5, extracting maximum pulse performance from the diaphragm valves. Typical systems not using the Goco nozzle perform at 0.5 to 0.8.



VNA25C-50 To suit 1" schedule 40 pipe.



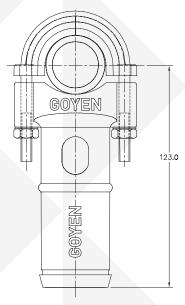
To suit 1.5" schedule 40 pipe.

APS COVEN

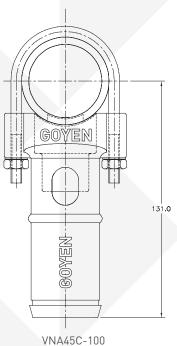
GOYEN - GOCO NOZZLE ALUMINIUM (1" AND 1.5" PIPE)

BLOWTUBE NOZZLES AND CARTRIDGE CLEANING CONES

PRODUCT LEAFLET



VNA25C-100 To suit 1" schedule 40 pipe



To suit 1.5" schedule 40 pipe

ORDER CODE AND CHARACTERISTICS

Diecast Nozzles

MODEL	MASS KG (LB)	MODEL
VNA25C-50	Diecast venturi nozzle assembly to suit 1" pipe, short barrel.	Body and saddle: diecast aluminium Clamp, nuts & washers: nickel-plated mild steel
VNA25C-100	Diecast venturi nozzle assembly to suit 1" pipe, long barrel.	Body and saddle: diecast aluminium Clamp, nuts & washers: nickel-plated mild steel
VNA45C-50	Diecast venturi nozzle assembly to suit 1.5" pipe, short barrel.	Body and saddle: diecast aluminium Clamp, nuts & washers: nickel-plated mild steel
VNA45C-100	Diecast venturi nozzle assembly to suit 1.5" pipe, long barrel.	Body and saddle: diecast aluminium Clamp, nuts & washers: nickel-plated mild steel

Nozzle Inserts

MODEL	MASS KG (LB)	MATERIAL	TEMPERATURE RANGES °C (°F)
AL25-BD#	Diecast nozzle insert to suit VNA25 series. Insert orifice must be drilled by the customer suiting the application and will be supplied with ø4 mm	Diecast aluminium	-60 (-76) to 400 (752)
AL45-BD#	Diecast nozzle insert to suit VNA45 series. Insert orifice must be drilled by the customer suiting the application and will be supplied with Ø 4 mm nominal hole. No seals required.	Diecast aluminium	-60 (-76) to 400 (752)
REG-#	Plastic nozzle insert with rubber seal. Suits both VNA25 and VNA45 series. (#=4 mm to 22 mm)	Insert: PA-6 30% glass filled. Seal: Nitrile	-40 (-40) to 80 (176)

To order specify nozzle and nozzle insert codes separately.
For example: VNA25C-50 and REG-14 for a short nozzle to suit a 1" pipe with a 14 mm plastic insert.
VNA45C-100 and AL45-BD10 for a long nozzle to suit a 1.5" pipe with a 10 mm aluminium insert.
Nozzle sizes can be optimised using Goyen's GOCO software. Contact your local Goyen representative.



GOYEN - GOCO NOZZLE STRAPLESS (2", 21/2", 3" AND 4" PIPE) BLOWTUBE NOZZLES AND CARTRIDGE CLEANING CONES

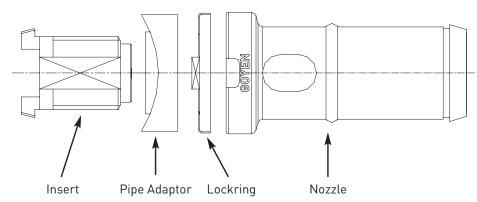
PRODUCT I FAFI FT

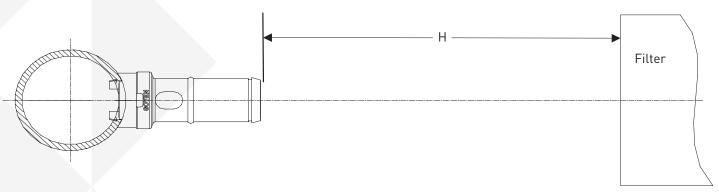
DESCRIPTION

Goyen's range of nozzles measurably increase developed pressures in filters during reverse pulse cleaning by balancing the flow through all holes along the blowtube, ensuring that the pulse jet is directed fully into the filters, and minimising the pressure drop through the blowtube holes. Goyen's nozzles ensure effective cleaning is achieved at An/Ap (total blowtube hole area/blowtube cross-sectional area) values up to 1.5, extracting maximum pulse performance from the diaphragm valves. Typical systems not using the Goco nozzle perform at 0.5 to 0.8.

INSTALLATION

For best performance, H=[\emptyset Filter – 48]/0.353 (mm) or H=[\emptyset Filter – 1.88]/0.353 (inches). Prepare \emptyset 34.1–34.5 mm (\emptyset 1.34–1.36") holes in the blowtube.





SUITABLE FOR

2", 2.5", 3" and 4" schedule 40 pipe diameters as used in reverse pulse jet filter cleaning applications and its variations including bag filters, cartridge filters, ceramic filters, and sintered metal fibre filters.

* Please Note: Not intended for use in Gas Turbine applications.

- 1. Ensure holes prepared in the blowtube are free from burrs.
- 2. Assemble the insert into nozzle passing through the pipe adaptor and lockring as illustrated above. Only screw the insert part way into the nozzle.
- 3. Align the insert lugs along the axis of the blowtube, and hook one lug into the blowtube
- Swing the second lug up into the blowtube and slide the pipe adaptor up and onto the blowtube hole.
- 5. Screw the nozzle up onto the insert, checking that all components are aligned. Hand tight is sufficient.
- 6. Dent the lockring into one or both of the nozzle cavities; this will ensure the assembly is permanently locked in place. To remove the nozzle, bend the dent out using a screwdriver blade.

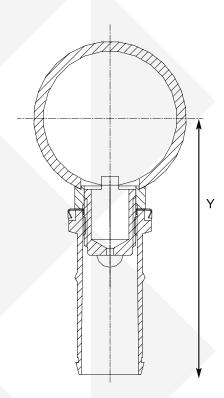
(For detailed installation instructions, refer to DEINC-018 VNA.)





GOYEN - GOCO NOZZLE STRAPLESS (2", 2½", 3" AND 4" PIPE) BLOWTUBE NOZZLES AND CARTRIDGE CLEANING CONES

PRODUCT LEAFLET



DIMENSIONS IN MM (AND INCHES)

ITEM	MASS KG (LB)	ITEM	MASS KG (LB)
VNA50I-50	0.115 (0.254)	VNA50I-100	0.205 (0.452)
VNA62I-50	0.115 (0.254)	VNA62I-100	0.205 (0.452)
VNA76I-50	0.115 (0.254)	VNA76I-100	0.205 (0.452)
VNA102I-50	0.115 (0.254)	VNA102I-100	0.205 (0.452)

ORDER CODE	Y MM (INCHES)	ORDER CODE	Y MM (INCHES)
VNA50I-50	88 (3.46)	VNA50I-100	138 (5.43)
VNA62I-50	94 (3.71)	VNA62I-100	145 (5.68)
VNA76I-50	102 (4.03)	VNA76I-100	152 (6.00)
VNA102I-50	115 (4.53)	VNA102I-100	165 (6.50)

ORDER CODE AND CHARACTERISTICS

Diecast Nozzles

CODE	SCHEDULE 40 PIPE (INCHES)	DESCRIPTION	MATERIAL	TEMPERATURE RANGES °C (°F)
VNA50I-50	2	Short barrel	Diecast aluminium & galvanised steel (lockring)	-60 (-76) - 400 (752)
VNA62I-50	2.5	Short barrel	Diecast aluminium & galvanised steel (lockring)	-60 (-76) - 400 (752)
VNA76I-50	3	Short barrel	Diecast aluminium & galvanised steel (lockring)	-60 (-76) - 400 (752)
VNA102I-50	4	Short barrel	Diecast aluminium & galvanised steel (lockring)	-60 (-76) - 400 (752)
VNA50I-100	2	Long barrel	Diecast aluminium & galvanised steel (lockring)	-60 (-76) - 400 (752)
VNA62I-100	2.5	Long barrel	Diecast aluminium & galvanised steel (lockring)	-60 (-76) - 400 (752)
VNA76I-100	3	Long barrel	Diecast aluminium & galvanised steel (lockring)	-60 (-76) - 400 (752)
VNA102I-100	4	Long barrel	Diecast aluminium & galvanised steel (lockring)	-60 (-76) - 400 (752)

Note that assemblies include nozzle, pipe adaptor, nozzle insert and lockring.

Nozzle inserts must be drilled to required orifice size.

Nozzle sizes can be optimised using Goyen's GOCO software. Contact your local Goyen representative.



PRODUCT LEAFLET



CC 100



CC 150



CC 200

DESCRIPTION

Goyen's Cartridge Cleaning Cone attaches to the Goyen GOCO nozzle system. This product optimises the cleaning pulse in cartridge filter applications by ensuring that the developed pressure in the filter is even along the entire length of the filter element.

SUITABLE FOR

Cartridge and pleated filter elements used in reverse pulse jet dust collectors. Suitable for filter elements with internal diameter of 60 mm (2.4") or larger. The Cartridge Cleaning Cone may be assembled to any of the Goyen range of GOCO nozzles.

* Please Note: Not intended for use in Gas Turbine applications.

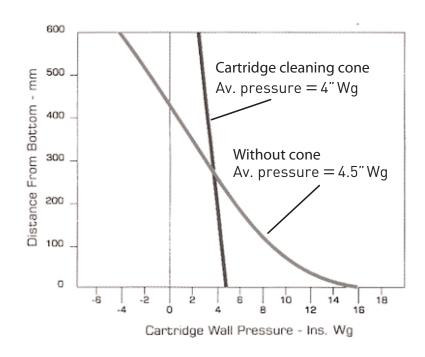
PERFORMANCE

As illustrated above for a typical system, the Cartridge Cleaning Cone ensures that the developed overpressure is even along the entire length of the filter element. The average developed pressure is nearly equal

to the system without. Note that in this case, the system without the attachment is unable to overcome the normal filter differential pressure near the top of the filter. Massive over pressure is developed at the bottom of the filter. The effects of this include blinding of significant filter area and damage to the filter membrane – poor filtration performance and reduced filter life.

Graphic shown is for internal Ø 240 mm, external Ø 350 mm cartridge filter 600 mm long operating at a pressure drop of 4" Wg. System pulse pressure is 413 kPa (60 psi). No venturi used on cartridge element. CC200 used.

Nozzle sizes can be optimised using Goyen's GOCO software. Contact your local Goyen representative.





PRODUCT LEAFLET

INSTALLATION

When installing into baghouse, the end of the cone should lie between 30 and 80 mm [1.13" and 3.14") from the filter opening.



Note the profile of the four legs of the cone



Snap the clip into position over the four legs



Note the profile at the end of the nozzle

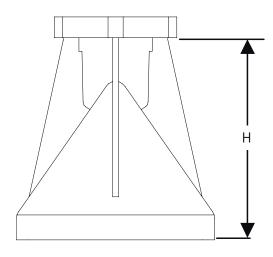


Snap cone assembly into position over the nozzle outlet

DIMENSIONS IN MM (AND INCHES)

To calculate total assembly height when mounted to a Goco nozzle, add H to the total nozzle length. Refer to relevant nozzle product specification.

	CC100	CC150	CC200
	MM (INCHES)	MM (INCHES)	MM (INCHES)
Н	33 (1.30)	77 (3.03)	102 (4.02)



ORDER CODE AND CHARACTERISTICS

	SUITABLE FILTER (INTERNAL) Ø IN MM (INCHES)	MATERIAL (CONE AND CLIP)	UNIT MASS KG (LBS)	TEMPERATURE RANGE °C °(F)
CC 100	60 - 100 (2.4 - 3.9)	30% glass filled PA-6	0.03 (0.066)	-40 (-40) to 80 (176)
CC 150	100 – 175 (3.9 – 6.9)	30% glass filled PA-6	0.07 (0.154)	-40 (-40) to 80 (176)
CC 200	Larger than 175 (6.9)	30% glass filled PA–6	0.13 (0.287)	-40 (-40) to 80 (176)

Note that assemblies include cone and clip.



A.P.S. CONTROL CO., LTD., THAILAND

7 SOI ON-NUCH 62 SUKHUMVIT 77 RD. ON-NUCH SUANLUANG BANGKOK 10250 WWW.APSCONTROL.CO.TH Tel: 0 2721 1800 (Auto) Fax: 0 2721 1791 E-mail: sales@apscontrol.co.th Line ID: aps.sales Tax.ID: 010-55430-20618

Note: We are engineering partner as a total system solution provider, GOYEN manufactures a range of components to ensure cost effective and reliable cleaning system design, installation and operation within a reverse pulse filter. Within a reverse pulse filter the overall cleaning efficiency and long term performance of the bags or cartridges are critically dependent upon to control of the cleaning air into the individual filter bag or cartride. GOYEN products are produced to exacting tolerances and quality standards to ensure their effectiveness within any reverse pulse filter. As a comprehensive solution provider, We have great quality control procedures. The calculate various system designs and can work together perfectly. Finally we are fully committed to maintaining environment quality together.

GOYEN CONTROLS PTY LIMITED, AUSTRALIA

Note: The information and data contained in this document are based on our general experience and are believed to be correct. They are given in good faith and are intended to provide a guideline for the selection and use of our products. Since the conditions under which our products may be used are beyond our control, this information does not imply any guarantee of final product performance and we cannot accept any liability with respect to the use of our products. The quality of our products is guaranteed under our conditions of sale. Existing industial property rights must be observed.

THE GOYEN FLANGED VALVES / FS-SERIES © 2017 Goyen. All Rights Reserved.