

400-852-9898

Shenzhen Han's Robot Co., Ltd.

Headquarters address: 6/F, Building 3, Han's Laser Global Intelligent Manufacturing Industry Base, Bao'an District, Shenzhen

**c**obot@hanslaser.com





www.facebook.com/shenzhenhansrobot www.youtube.com/c/hansrobot www.linkedin.com/company/hansrobot www.twitter.com/Hans\_\_Robot

Shenzhen Han's Robot Co., Ltd. www.hansrobot.net

Catalog

# Contents

|   | Page Index                  |       |
|---|-----------------------------|-------|
| • | Company Profile             | 01-04 |
| • | Product Advantages          | 05-08 |
| • | Plug & Play Tools           | 09-10 |
| • | "POSS" Concept              | 11    |
| • | Overview                    | 12-14 |
| • | Elfin Collaborative Robot   | 15-18 |
| • | Elfin-P Collaborative Robot | 19-22 |
| • | Star Robot                  | 23-25 |
| • | Applications                | 26-31 |



# **Company Profile**





To be the global leader in the era of intelligent robots

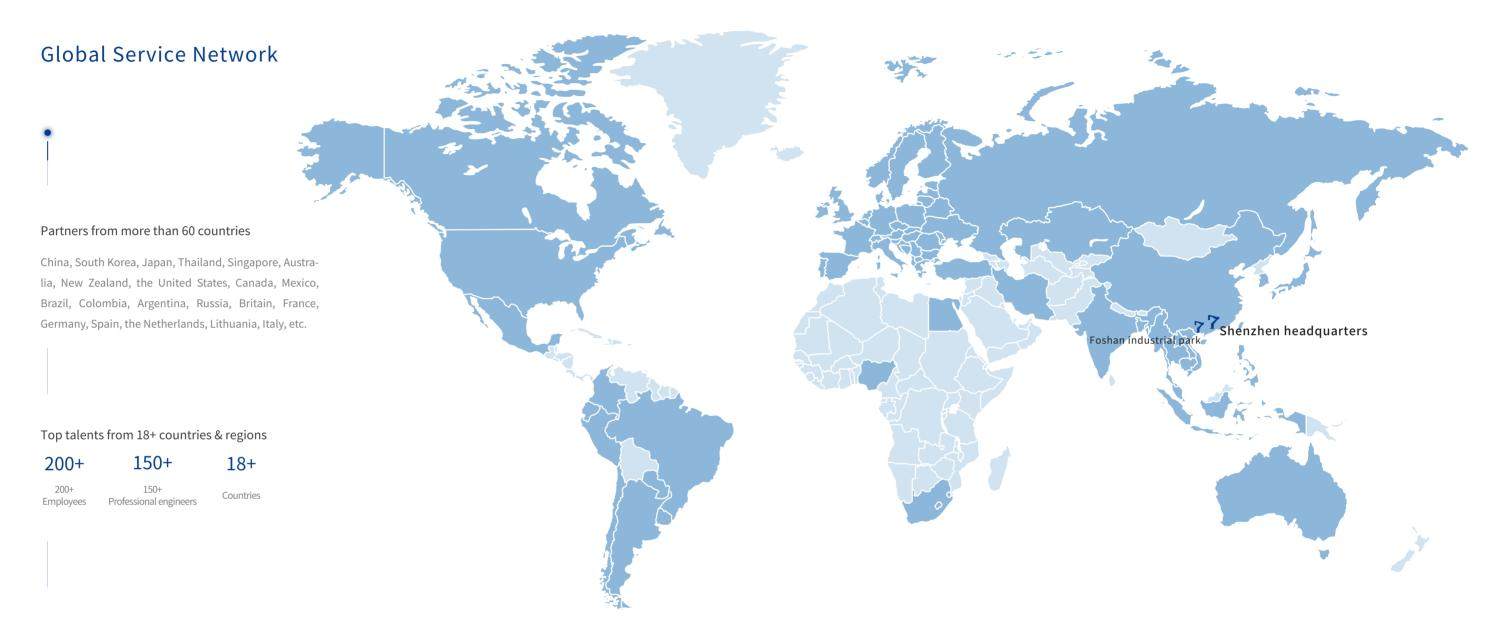


Serve humanity with robot technology



Lead, fast-speed, service, sharing, passion, enthusiasm, curiosity

Shenzhen Han's Robot Co., Ltd., invested and established by Han's Laser Technology Group (stock name: Han's Laser, stock code: 002008), is a high-tech enterprise established on the basis of the Robot Division from Han's Motor. It was founded in August, 2017 with its headquarter and production base located in Han's Laser global intelligent manufacturing base, Bao'an District, Shenzhen. Han's Robot is dedicated to the development, promotion and application of intelligent robots in industry, healthcare, logistics, services and so on, becoming the global leader in the era of intelligent robots.



## Milestones

Intelligent collaborative robot MAiRA released Shenzhen Han's Robot Co., Ltd. 165 million Series A round financing Han's Robotics Research established Han's Laser listed Institute established completed successfully in Shanghai

Han's Laser established

2005

Han's Motor established

2014

First-generation collaborative robot ELFIN released

2017

November 2020

September 2020

Han's Robot Advanced Manufacturing Demonstration Park launched in Foshan

March 2021

June 2021 395 million B1 round financing completed successfully





Han's Robot has been constantly exploring the breadth and depth for serving human by its self-developed leading collaborative robot technologies. The payload of the robots vary from 3kg to 18kg which can meet the requirements of various customers. Moreover, Han's Robot has developed products from the first generation 6-axis collaborative robots Elfin robot to the second-generation Elfin-P robot with higher performance, and has released 7-axis intelligent collaborative robots MAiRA in March 2021.



| Strong anti-interference ability            | V |
|---|---|
| High communication frequency and fast speed | 0 |
| High safety, accurate motion trajectory     | 0 |
| All joint data is open                      | 0 |

Chunga and intenference ability



| High motion efficiency            | <b>Ø</b> |
|-----------------------------------|----------|
| More positions can be reached     | <b>⊘</b> |
| Most flexible collaborative robot | <b>Ø</b> |
| Low power consumption             | <b>⊘</b> |



Self-developed dual-joint modules

Unique arm design, optimized singularity points

Higher integration

Higher flexibility



Completely self-developed core components from Han's Group

Complete set of motors, servo drive

Grating encoder, 6-dimensional force/ torque sensor

Electromagnetic brake, high-speed inverter

## Advantages



# Innovative brake method

The robot will automatically rebound and then stop when encounter any resistance.

Output force and power controlled within the safety range to ensure personnel safety.

Innovative brake design. The robot will be locked immediately in case of a sudden power failure or emergency stop during operation. It will not slide, fall or move at all



# **IP66 protection rating**

Higher waterproof and dust-proof protection 🕢

Which is more suitable for harsher environments ②

And can avoid external objects and dust

Moreover, it can adapt to areas with various climates and humidity levels **Ø** 



# ISO class 5 cleanroom

The surface cleanliness of the whole robot is excellent due to the excellent waterproof and dust-proof performance

 $\odot$ 

Optimized structure of internal parts, low mutual friction, avoiding damage

0

Excellent sealing of the whole robot, without impurities intrusion

0

Automotive and aerospace industry standards, ensuring high quality

0



# More than 16 years of industrial experience

Incubated from the Robotics Research Institute team of Han's Motor

 $\odot$ 

More than 16 years experience in motors, servo drives and motion control

 $\odot$ 

Long-term cooperation with famous universities at home and abroad

Dedicated to collaborative robot technologies and applications

**Ø** 



# More open platform

Open source ROS interface, which allows users to control the robot joints in real time through EtherCAT under the ROS environment

ROS platform, which greatly improves the robot's scalability. The robot can be controlled without an additional control box

0

Used for ROS teaching in colleges and universities



# **Graphical control**

Graphical software design, intuitive, easy to understand, easy to operate

User-friendly interface logic design, easy to use 🕢

The software controls the robot with instant reactions, without delay, out of control and other symptoms

Remote control via touchscreen, excellent human-machine experience

0



# Han's Robot

# Plug & Play Tools



Adhering to the ecological concept of "all are friends in the world", Han's Robot has created a more complete and open collaborative ecosystem, and designed various IO and communication interfaces. These IO interfaces greatly expand the application scope of the robot and can support "plug and play" with most accessories in the industrial ecosystem, such as grippers, vision, and sensors, which can meet the needs of multiple scenarios such as loading and unloading, assembly, testing, handling, screw driving, grinding, spraying etc.

# Grippers



Robotiq



SMC





Onrobot



Schunk





HITBOT



RobustMotion



HIWIN



SRT

# **Force Sensor**



Link-touch





Onrobot



ATI



Robotiq



Hypersen

Vision



Micromatch



Basler



Cosmosvision



Mech-Mind



Cognex



Seizet



Keyence



Hikvision



Scan code to join us

Han's Robot Partner Ecosystem

To build an open, shared and win -win industrial ecosystem!

# "POSS" Concept

# The smartest body, the smartest brain:

Han's Robot believes that the characteristics of a good collaborative robot can be summarized as POSS. We are dedicated to the research and application expression of cutting-edge robotics technology, and the development of robots with the smartest body and the smartest brain.







More Open



More **S**mart



More **S**afe

Overview













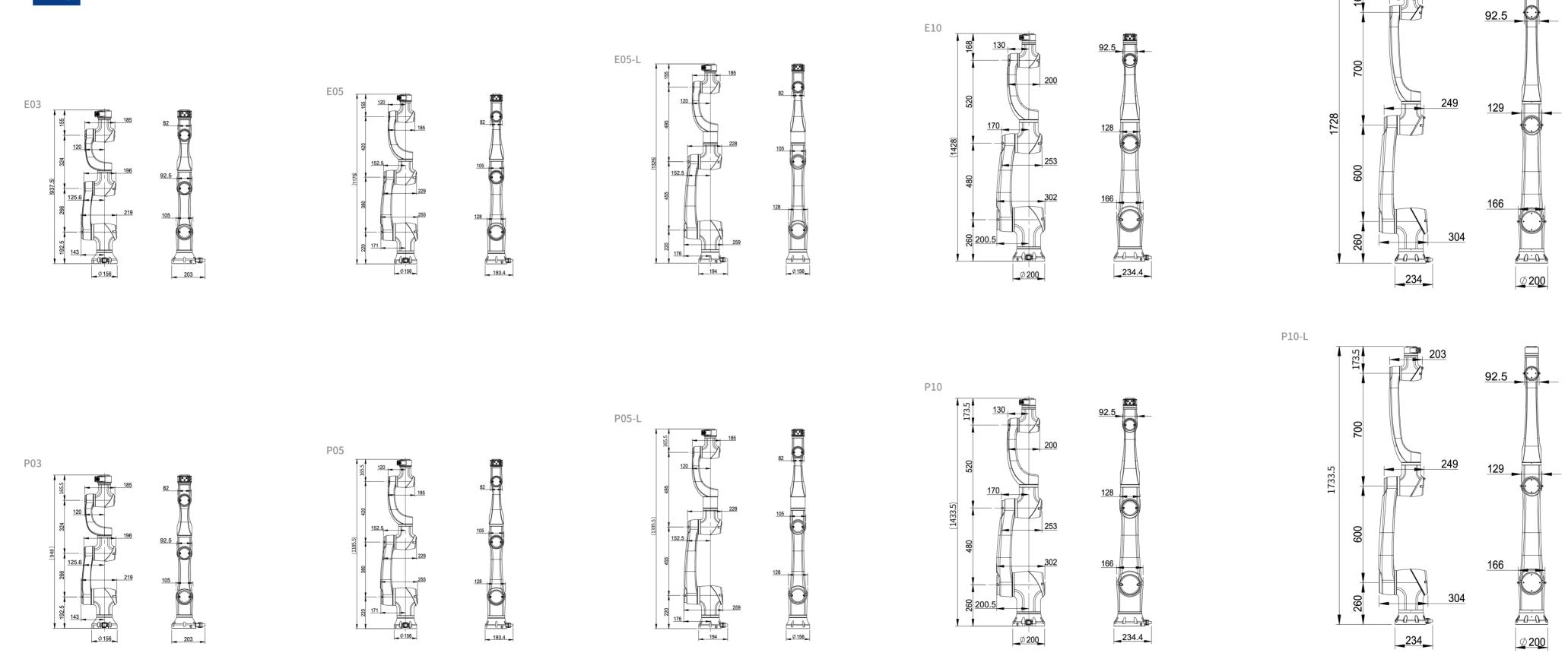






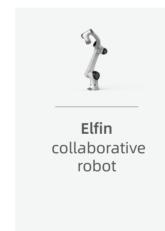
| Model   | E03  | E05                          | E05-L                        | E10  | E10-L  | P03                          | P05                          | P05-L                             | P10  | P10-L  |
|---|--|------------------------------|------------------------------|--|--|------------------------------|------------------------------|-----------------------------------|--|--|
| Weight  | 17kg   | 23kg                         | 24kg                         | 40kg   | 42.5kg                                       | 18kg                         | 24kg                         | 25kg                              | 42kg   | 45.5kg                                       |
| Payload   | 4kg  | 6kg                          | 5kg                          | 12kg   | 10kg   | 3kg                          | 5kg                          | 4kg                               | 10kg   | 8kg  |
| Reach   | 590mm  | 800mm                        | 950mm                        | 1000mm   | 1300mm                                       | 590mm                        | 800mm                        | 950mm                             | 1000mm                                       | 1300mm                                       |
| Power consumption 1   | .00W typical application                     | 180W typical application     | 180W typical application     | 350W typical application   | 350W typical application                     | 100W typical application     | 180W typical application     | 180W typical application          | 350W typical application                     | 350W typical applicat                        |
| Joint range   |  |                              | ±360°                        |  |  |                              |                              | ±360°                             |  |  |
| Joint speed   | J1-J4 180°/s<br>J5-J6 200°/s                 | J1-J4 180°/s<br>J5-J6 200°/s | J1-J4 180°/s<br>J5-J6 200°/s | J1-J2 100°/s<br>J3-J4 150°/s<br>J5-J6 180°/s                             | J1-J2 100°/s<br>J3-J4 150°/s<br>J5-J6 180°/s | J1-J4 180°/s<br>J5-J6 200°/s | J1-J4 180°/s<br>J5-J6 200°/s | J1-J4 180°/s<br>J5-J6 200°/s      | J1-J2 120°/s<br>J3-J4 135°/s<br>J5-J6 180°/s | J1-J2 100°/s<br>J3-J4 135°/s<br>J5-J6 180°/s |
| Tool speed  |  |                              | 2m/s                         |  |  |                              |                              | 2m/s                              |  |  |
| Repeatability   | ±0.03mm                                      | ±0.03mm                      | ±0.03mm                      | ±0.05mm  | ±0.1mm                                       | ±0.02mm                      | ±0.03mm                      | ±0.03mm                           | ±0.05mm                                      | ±0.1mm                                       |
| Degrees of freedom 6  |  |                              |                              |  | 6  |                              |                              |                                   |  |  |
| Control box size 536*445*319mm  |  |                              |                              | 536*445*319mm  |  |                              |                              |                                   |  |  |
| End I/O port Digital input: 3, digital output: 3, analog input: 2                             |  |                              |                              | Digital input: 3, digital output: 3, analog input: 2                     |  |                              |                              |                                   |  |  |
| Control box I/O port Digital input: 16, digital output: 16, analog input: 2, analog output: 2 |  |                              |                              | Digital input: 16, digital output: 16, analog input: 2, analog output: 2 |  |                              |                              |                                   |  |  |
| I/O source 24V 2A   |  |                              |                              | 24V 2A   |  |                              |                              |                                   |  |  |
| Communication   | TCP/IP and Modbus                            |                              |                              |  | TCP/IP and Modbus                            |                              |                              |                                   |  |  |
| Programming   | Graphical programming, remote call interface |                              |                              |  | Graphical programming, remote call interface |                              |                              |                                   |  |  |
| IP rating   | IP54   |                              |                              |  | IP66   |                              |                              |                                   |  |  |
| Collaborative operation 10 advanced security configuration functions                          |  |                              |                              | 10 advanced security configuration functions                             |  |                              |                              |                                   |  |  |
| Main material Aluminum alloy  |  |                              |                              | Aluminum alloy   |  |                              |                              |                                   |  |  |
| Working temperature 0-50°C  |  |                              |                              | 0-50°C   |  |                              |                              |                                   |  |  |
| Power input   |  |                              | 200-240V AC, 50-60Hz         |  |  | 200-240V AC, 50-60Hz         |                              |                                   |  |  |
| Cable   |  | Cable to the contro          | ol box: 5 m, cable to the    | teach pendant: 5 m   |  |                              | Cable to the cont            | rol cabinet: 5 m, cable to the te | each pendant: 5 m                            |  |

www.hansrobot.**net** | 11/12



E10-L

# Han's Robot Product Details $\rightarrow$







# **Elfin** Collaborative Robot

Overview

The Elfin 6-axis collaborative robot can be used in automated integrated production lines, assembly, picking, welding, grinding, spraing and other applications, and have been exported to more than 60 countries and regions. It adopts a unique double-joint module design, where one motion module contains two joints to form a unique kinematic structure, which not only differs from most collaborative robots in the market, but also provides more flexibility when working.





Why Elfin

# **Optimized Singularity**

The unique arm design not only avoids the product homogeneity, but also reduces the singularity.



# First dual-joint module design in China

The unique kinematic design enables the robot to have high flexibility. The highly integrated modular design minimizes the arm weight.



## Highly Flexibility 6-DOF collaborative robot

The collaborative robot with 4/6-axis coaxial structure has almost reached the flexibility of 7-DOF robots



# Modularity

All-in-one module of fully self-developed reducer, motor, encoder, drive and software



### Industries

- Electronics
- Automotive
- Metal processing
- Semiconductor
- Education and research

# Applications

- Loading and unloading
- Assembly
- Picking
- Welding
- Palletizing
- Glue dispensing
- Inspecting

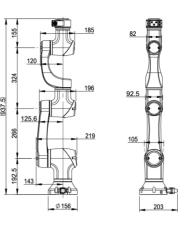
# Technical Specifications

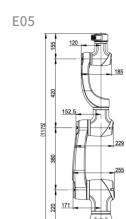


| Model                   | E03                          | E05  | E05-L                        | E10  | E10-L  |  |  |  |
|-------------------------|------------------------------|--|------------------------------|--|--|--|--|--|
| Weight                  | 17kg                         | 23kg   | 24kg                         | 40kg   | 42.5kg                                       |  |  |  |
| Payload                 | 4kg                          | 6kg  | 5kg                          | 12kg   | 10kg   |  |  |  |
| Reach                   | 590mm                        | 800mm  | 950mm                        | 1000mm                                       | 1300mm                                       |  |  |  |
| Power                   | 100W typical application     | 100W typical application 180W typical application 180W typical application 350W typical application 350W typical application |                              |  |  |  |  |  |
| Joint range             |                              |  | ±360°                        |  |  |  |  |  |
| Joint speed             | J1-J4 180°/s<br>J5-J6 200°/s | J1-J4 180°/s<br>J5-J6 200°/s   | J1-J4 180°/s<br>J5-J6 200°/s | J1-J2 100°/s<br>J3-J4 150°/s<br>J5-J6 180°/s | J1-J2 100°/s<br>J3-J4 150°/s<br>J5-J6 180°/s |  |  |  |
| Tool speed              |                              | 2m/s   |                              |  |  |  |  |  |
| Repeatability           | ±0.03mm                      | ±0.03mm  | ±0.03mm                      | ±0.05mm                                      | ±0.1mm                                       |  |  |  |
| Degree of freedom       |                              | 6  |                              |  |  |  |  |  |
| Control box size        |                              | 536*445*319mm  |                              |  |  |  |  |  |
| End I/O port            |                              | Digital input: 3, digital output: 3, analog input: 2   |                              |  |  |  |  |  |
| Control box I/O port    | Digita                       | Digital input: 16, digital output: 16, analog input: 2, analog output: 2   |                              |  |  |  |  |  |
| /O Source               |                              |  | 24V 2A                       |  |  |  |  |  |
| Communication           |                              | TCP/IP and Modbus  |                              |  |  |  |  |  |
| Programming             |                              | Graphical pro  | ogramming, remote            | call interface                               |  |  |  |  |
| IP classification       |                              | IP54   |                              |  |  |  |  |  |
| Collaborative operation |                              | 10 advanced security configuration functions   |                              |  |  |  |  |  |
| Main material           |                              |  | Aluminum alloy               |  |  |  |  |  |
| Working temperature     |                              |  | 0-50°C                       |  |  |  |  |  |
| Power input             |                              | 2  | 200-240V AC, 50-60H          | 7  |  |  |  |  |
| Cable                   | Ca                           | Cable to the control box: 5m; cable to the teach pendant: 5m   |                              |  |  |  |  |  |

# Drawing

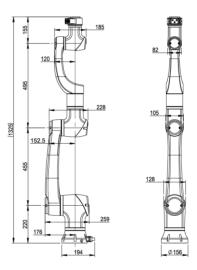
E03



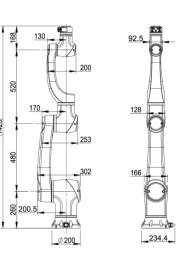




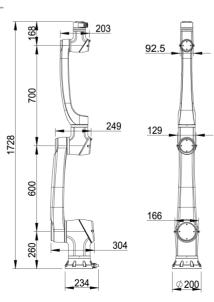
E05-L







E10-L



Joint motions:



www.hansrobot.net | 17/18

# **Elfin-P** Collaborative Robot

Overview

Elfin-P is a lightweight 6-axis collaborative robot developed based on Elfin that can be used in automated integrated production lines, assembly, picking, welding, grinding, spraying, dispensing, inspecting and other applications. The high repeatability and protection rating ensures it can be used freely in complex working environments.



Why Elfin-P

# **Higher protection rating**

IP66 protection rating is designed to be dust-proof and waterproof, ensuring that it can be used freely in harsh environments such as oil and moisture



#### **Faster response**

The EtherCAT communication between the controller and each joint enables real-time control of the refresh frequency of 1000Hz for industry-leading trajectory accuracy control



# Stronger anti-interference ability

P10-L

Stronger electromagnetic compatibility, which ensures that the robot can still operate properly in a strong electromagnetic interference environment





# **High accuracy**

The repeatability can reach  $\pm 0.02$  mm and it will not decrease with the wear of the reducer.



## Industries

- Electronics
- Automotive
- Semiconductor
- Metal processing
- Education and research

# Applications

- Loading and unloading
- Assembly
- Picking
- Welding
- Palletizing
- Dispensing
- Inspecting

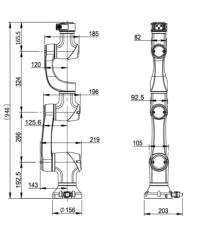
# Technical Specifications

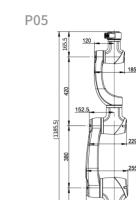


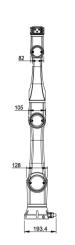
| Гуре                    | P03                          | P05  | P05-L                        | P10  | P10-L  |  |  |  |
|-------------------------|------------------------------|--|------------------------------|--|--|--|--|--|
| Weight                  | 18kg                         | 24kg   | 25kg                         | 42kg   | 45.5kg                                       |  |  |  |
| Payload                 | 3kg                          | 5kg  | 4kg                          | 10kg   | 8kg  |  |  |  |
| Reach                   | 590mm                        | 800mm  | 950mm                        | 1000mm                                       | 1300mm                                       |  |  |  |
| Power                   | 100W typical application     | 180W typical application   | 180W typical application     | 350W typical application                     | 350W typical application                     |  |  |  |
| Joint range             |                              |  | ±360°                        |  |  |  |  |  |
| Joint speed             | J1-J4 180°/s<br>J5-J6 200°/s | J1-J4 180°/s<br>J5-J6 200°/s   | J1-J4 180°/s<br>J5-J6 200°/s | J1-J2 120°/s<br>J3-J4 135°/s<br>J5-J6 180°/s | J1-J2 100°/s<br>J3-J4 135°/s<br>J5-J6 180°/s |  |  |  |
| Tool speed              |                              | 2m/s   |                              |  |  |  |  |  |
| Repeatability           | ±0.02mm                      | ±0.03mm  | ±0.03mm                      | ±0.05mm                                      | ±0.1mm                                       |  |  |  |
| Degree of freedom       |                              | 6  |                              |  |  |  |  |  |
| Control box size        |                              | 536*445*319mm  |                              |  |  |  |  |  |
| End I/O port            |                              | Digital input: 3, digital output: 3, analog input: 2                     |                              |  |  |  |  |  |
| Control box I/O port    | Digita                       | Digital input: 16, digital output: 16, analog input: 2, analog output: 2 |                              |  |  |  |  |  |
| /O source               |                              | 24V 2A   |                              |  |  |  |  |  |
| Communication           |                              | TCP/IP and Modbus  |                              |  |  |  |  |  |
| Programming             |                              | Graphical programming, remote call interface                             |                              |  |  |  |  |  |
| IP classification       |                              | IP66   |                              |  |  |  |  |  |
| Collaborative operation |                              | 10 advanced security configuration functions                             |                              |  |  |  |  |  |
| Main material           |                              | Aluminum alloy   |                              |  |  |  |  |  |
| Working temperature     |                              |  | 0-50°C                       |  |  |  |  |  |
| Power input             |                              | 2  | 200-240V AC, 50-60H          | 7  |  |  |  |  |
| Cable                   | Cab                          | Cable to the control cabinet: 5m; cable to the teach pendant: 5m         |                              |  |  |  |  |  |

# Drawing

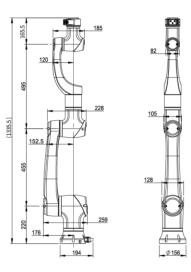
P03



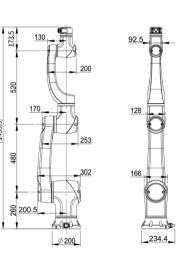




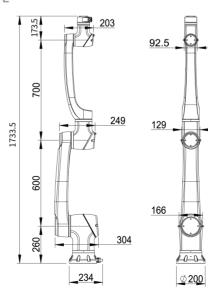
P05-L



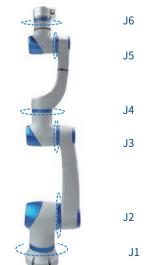
P10



P10-L



Joint motions:



www.hansrobot.**net** | 21/22

# **Star** Robot

Overview

Star robot is a movable manipulator that can pick and transport materials in work positions, which reduces the number of robots to be used and improves the flexibility of the production line. With Han's AGV, Han's six-axis collaborative robot, vision system, and force control gripping in robot system, start robot can confirm the location of the workpieces. It is mainly used in industries (such as electronics, metal products, auto parts, electricity, new energy, ships, aerospace), healthcare, family services, file management and other applications.



Features



# Fast deployment

The environment map can be automatically generated based on natural trackless navigation technology, no need to do scene modification, so as to rapidly deploy the scheduling and planning services



### Self-check

It can obtain the robot hardware and operating status in real time, which realizes self-check and fast fault diagnosis



# **Automatic charging**

Star can automatically go back to charging pile for recharging, which ensures the robot to achieve 7x24 operation and high-frequency fast response



# Intelligent scheduling

Schedule robots on a large scale based on self-developed architecture and intelligent planning algorithms, which ensures efficient system operation



## High expansibility

It can efficiently connect to the enterprises' MES/WMS and information system, and can quickly carry application and function modules as required



## Intelligent obstacle avoidance

Intelligently detect and identify obstacles, and actively stop and bypass obstacles, via the equipped sensors such as lidar and vision cameras



# Dynamic stability

The power and load are positively auto-correlated within a safe range by using the proprietary core patent



# **Applications**



Intelligent automatic distribution in motor workshops



Automatic loading and unloading on the dicing and splitting machine



Loading and unloading in intelligent workshops

#### Technical Specifications

|                    | Model                                | STAR-I  | STAR-II                                       |  |  |  |  |  |
|--------------------|--------------------------------------|---|---|--|--|--|--|--|
| Main               | Robot E5 (6-axis co                  | ollaborative robot, 5kg payload)                            | E10 (6-axis collaborative robot, 10kg payload |  |  |  |  |  |
| body               | Vehicle AG                           | V (300kg load capacity)                                     | AGV (600kg payload)                           |  |  |  |  |  |
|                    | Dimensions (length x width x height) | $1,100 \times 650 \times 745$ mm (size tolerance $\pm$ 2mm) |   |  |  |  |  |  |
| Basic erformance   | Weight                               | 460kg (including the vehicle weight)                        |   |  |  |  |  |  |
|                    | Payload                              | 50kg  |   |  |  |  |  |  |
|                    | Speed                                | 1.5m/s  |   |  |  |  |  |  |
|                    | Operating speed                      | Forward: 1m/s; backward 0.3m/s                              |   |  |  |  |  |  |
|                    | Radius of gyration                   | 568mm   |   |  |  |  |  |  |
|                    | Gradeability                         | 5°  |   |  |  |  |  |  |
| Running            | Obstacle clearance height            | 10mm  |   |  |  |  |  |  |
| erformance         | Over seam width                      | 30mm  |   |  |  |  |  |  |
|                    | Ground clearance                     | 25mm  |   |  |  |  |  |  |
|                    | Walking channel width                | Min 890mm   |   |  |  |  |  |  |
|                    | Revolving channel width              | Min 1300mm  |   |  |  |  |  |  |
|                    | Site positioning precision           | ±10mm   |   |  |  |  |  |  |
|                    | Battery capacity                     | 51.2V4OAh lithium iron phosphate battery                    |   |  |  |  |  |  |
|                    | Battery life D                       | OOD ≥ 80% 1,500 times, 0.5C charg                           | e 1C discharge (normal temperature)           |  |  |  |  |  |
| Endurance          | Endurance time                       | 8 hours, 1m/  | /s, load 600kg                                |  |  |  |  |  |
| erformance         | Charging method 1                    | Automat   | natic/Manual                                  |  |  |  |  |  |
|                    | Charging time                        | Charge to 950   | % in 1.3 hours                                |  |  |  |  |  |
| 5                  | Power outlet                         |   | .000W(40~57.6) ulated power supply)           |  |  |  |  |  |
| External Interface | Standard communication interface     |   | One RS232<br>One CAN                          |  |  |  |  |  |
|                    | I/O interface                        | CAN communication   | extension supported                           |  |  |  |  |  |

# Han's Robot Applications





















# ↑ Industry applications:

Han's Robot collaborative robots have been widely used in electronics, automotives, semiconductors, metal processing, new energy, pipeline inspection and other fields. Han's Robot uses robot technologies for collaboration in global intelligent manufacturing, which promotes productivity in all walks of life.

# ↓ Process applications:

Loading and unloading, welding, marking, assembling, polishing, handling, inspecting, gluing, picking, screwing, etc.

















www.hansrobot.net | 25/26

#### Electronics manufacturing industry

## Laser cutting

One robot is used for loading and unloading for four laser cutting machines at the same time. The four cutting machines are placed in pairs, and a 7-axis guide rail is used in the middle to realize the motion of the collaborative robot between the machines. A vision camera is integrated to the robot to realize the positioning for loading and unloading as the required unloading precision of the laser cutting machine is about 0.1 mm.



#### Easy to operate

The overall layout is compact which occupies a small area, and there is no need to do

It is easy to operate the collaborative robots. Customers can switch products or debug new products by themselves great changes to the original after simple training, which greatly plant. Moreover, the equipment reduces the cost of product replacement.



More scenarios: loading and unloading, inspecting, grinding, spraying, assembling, marking, etc.

#### Automotive manufacturing industry

# Gluing for car lights


By adopting one-to-two structure integration, one cold glue device supplies can glue for two collaborative robots. The double-station free gluing improves the gluing efficiency and quality and avoids the impact on the personnel health, which greatly reduces labor and equipment costs.

#### Safe and flexible

#### **Energy saving and** low consumption

High-precision linear gluing, improved yield rate.

The cold glue does not require heating, which greatly reduces energy consumption.



More scenarios: loading and unloading, spraying, assembling, inspecting, picking, marking, etc.

# Healthcare industry

#### Remote ultrasound diagnosis and treatment

The remote ultrasonic diagnosis and treatment robot realizes remote consultation of experts in different places by using teleoperation technologies, which meets the increasingly demand for diagnosis resources in the grassroots hospitals.

**Precision:** The robot accurately reproduces the doctor's operating position and strength, which ensures the quality of ultrasound imaging;

Friendly: Gentle motion control, real-time pressure tracking control, to achieve a friendly patient experience comparable to professional examination methods;

Safe: Ensure the safety of human-computer interaction through high-level safety functions such as robot motion area limitation, inspection pressure protection, and collision protection;

Efficient: High-speed remote communication realizes high-definition ultrasound image transmission, and remote real-time control of robotic arms, which ensures the efficiency and precision of doctors' diagnosis;



More scenarios: drug packaging, test tube pickup and placing, sterilization, testing, surgical assistance, etc.

#### Hybrid robot

#### Distribution+ Loading and unloading

In this application, the robot moves intelligently in the same workshop to support multiple productions: Intelligent automatic distribution in the motor workshop project

#### Case features

Han's 6-axis collaborative robot integrated with an intelligent AGV can avoid obstacles, which is more suitable for narrow space environment, and can help customers to realize automated production without changes to the original equipment.



More scenarios: warehousing, packaging, assembling, testing, pickup, etc.

#### Metal processing industry


# **Laser Marking**

Han's marking robots can realize multi-directional automatic marking, from loading and unloading to marking, which meets the unmanned, automated, and flexible use requirements, improves the delivery efficiency, and reduces production costs.

## Flexible and efficient Easy to operate

Realize flexible, efficient, multi-angle, multi-material free marking.

Graphical programming and robot program editing are simple and easy.



More scenarios: marking, rust removal, grinding, screwing, welding, etc.

#### Semiconductor Industry

# Wafer handling

Han's hybrid robots interwork with wafer processing equipment to provide MES whole-factory automated wafer handling solutions, and fully independent IPR upper-computer scheduling system and planning.

#### Fast and robust

One robot is connected to five wafer processing devices for loading and unloading, and the efficiency is 68% higher than manual operation. The fully automated black light factory works automatically in a controllable manner. Multiple devices can be independently scheduled in 24-hour operation.



More scenarios: lithography, cleaning, etching, precipitation, equipment care, grinding, etc.

### Sanitary industry

# Spin welding

Solve the pain points of ultrasonic welding with high noise and inconsistent manual feeding pace Less labor and higher efficiency, easy to operate, stable robot production



More scenarios: visual grasping, gate polishing, assembling, picking and placing, hot plate welding, loading and unloading, etc.

#### Pipeline inspection industry

#### Pipeline equipment inspection

In this application, Han's Robot is integrated with various sensors to realize 24-hour visual automatic inspection in the pipeline. The 6-DOF joint design allows the robot to be better planned for complex motion paths, increases the monitoring scope and precision, and achieves no-blind-angle monitoring.

#### Diverse applications Less risks

Used in power, energy, petroleum, transportation, smart buildings, etc.

Less safety risks and labor costs compared with traditional manual inspections



More scenarios: electricity, energy, construction, transportation, minerals, marine

# Education industry

# **VR** training

- 1. VR industrial robot task training system based on virtual reality. It realizes multi-brand, multi-robot, multi-scene robot task operation training, including robot welding training, robot spraying training, robot casting training, robot palletizing training, robot loading and unloading training, and robot mobile phone assembly training. 2. Learn and master the operations of industrial robots through the VR robot system, and practical training of physical collaborative robots, which further deepens and consolidates the basic knowledge and skill training results of industrial robots, and greatly improves the teaching and training effects.

More scenarios: teaching platform, cyclic assembly line, mobile robot application, SCARA application, laser marking robot loading and unloading workstation, disassembly and installation of collaborative robot, robot integrated standard workstation

# New retail industry Milk tea robot

In this application, a new tea flagship store uses Han's robots in the beverage production area to collaborate in tea making, blending, and delivery, which adds value (such as freshness, attractiveness, and customer experience) to its service and image and greatly speeds up beverage production.

## Fresh experience

One-click self-service, widely used in airports, hotels, restaurants, stations, shopping malls, and other places

#### Save kitchen labor

Less labor and higher efficiency, easy operation, convenient maintenance, short time period of cost recovery



