

# **ROLAND ELECTRONIC**

# Weld Seam Control System EHR® ALUCHECK


Non-destructive Control and Inspection of Weld Seam for Steel and Aluminum Laser based function principle

# Geometrical evaluation and reliable detection of three-dimensional geometric errors

- Approaches of both types of system in one sensor:
  - Inspection of the surface
  - Inspection of the geometry
- Flexible diversity:
  - 1x3D sensor, stationary or robot-guided
  - 1x2D/3D sensor (Incident or transmitted light, type K), stationary or robot-guided
  - 1x3D sensor & 1x2D/3D sensor (Incident or transmitted light, type S), stationary or robot-guided
  - 2x3D sensor, stationary or robot-guided
- Absolute measuring process
- Integrated Fieldbus interface

### THE ROLAND PLUS

- ► Automatic visual inspection
- ▶ Maintenance-free
- Secure quality control







# WELD SEAM CONTROL SYSTEM EHR® ALUCHECK

#### **Description:**

The EHR® AluCheck System has been developed for the control of weld seams of aluminum and steel. By the usage of different sensors respectively combinations of these sensors it is possible to detect and classify all regular optical wed seam defects.

Actually the system has been extended so that other types of welding (e.g. RobScan welding) allow safe quality controls too.

The EHR® AluCheck System consists in the standard version of three components:

- Mounting plate (here the components switch cabinet and controller (Embedded PC) are mounted.)
- Controller (for each camera of a AluCheck sensor a controller is necessary. For example a 2D/3D AluCheck sensor requires: 2 controllers, one 2D controller and one 3D controller. For the inspection of the rear side, a total of 3 controller are required.)
- Sensor(s)

#### **Function:**

The function of the Weld Seam Control System **EHR® AluCheck** is based on the principle of laser triangulation and optical matrix measurement. Two types of system in one sensor allow the inspection of the surface and of the geometry.

#### Technical data:

Voltage: switch cabinet: 24 V DC ± 20 %

Power supply switch cabinet: 7A

Protection class: IP 66 (switch cabinet),

IP 54 (controller)

IP 54 (sensors) at connected sensor cables

Ambient temperature: 0°C ... +50°C during operation

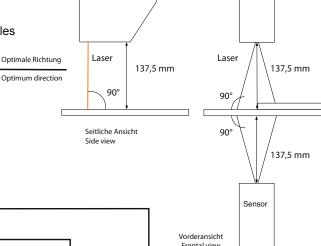
Storage temperature: -20°C ... +70°C
Ambient pressure: Atmosphere pressure

Measuring principle: 2M, Laser triangulation,

Laser class 2, EN 60825-1

Semiconductor laser





Sensor

Sensor

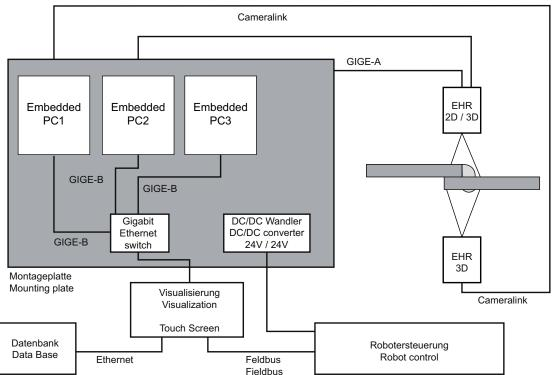


Illustration: Overview of the cabling of an EHR® AluCheck system (full version)



# WELD SEAM CONTROL SYSTEM EHR® ALUCHECK

#### Sensor systems:

The EHR® AluCheck control system is available in four versions:

- EHR® 3D AluCheck system (3D front side): 3D camera (triangulation technology). Errors differing in the spatial coordinates (width, height and position) from a good weld seam are recognized.
- EHR® 2D/3D AluCheck system (2D/3D front side): 3D camera and 2D camera are enclosed in a sensor housing. This offers the possibility to examine error characteristics by a 2D matrix image (e.g. smaller pores).
- EHR® 2D/3D AluCheck and rear side 3D AluCheck (incident light version): Weld Seam Control from both sides (front and rear). The control of the front side is done by a 2D/3D sensor; the rear side of the weld seam is inspected by a 3D camera. Here pushthroughs (root pass-through, return, angle) can then be detected too. The clearance between two welded plates can also be determined with this variant.
- EHR® 2D/3D AluCheck and rear side 3D AluCheck (transmitted light version): Double-sided Weld Seam Control. The Weld Seam Control is done line in the version above, the incident light version. The transmitted light version allows the inspection of the work piece in the backlight. Through holes in the Weld Seam are detected reliable. The double-sided Weld Seam Control makes a calibration both of the sensors to each other necessary.
- EHR® 2x 3D AluCheck (3D front side and 3D rear side): For the detection of gaps between top sheet and bottom sheet.

Techical data	2D sensors	3D sensors				
Parameters:	Performance data:	Performance data:				
Welding speed:	375 mm/sec	Standard: 3 m/min -> 50 mm/sec				
Active field of view:	15 mm x 19 mm	17 mm x 17 mm				
Scans per sec:		Max. 200 scans/sec (dependent of the set of viewing area)				
Optical resolution x: (x= Camera resolution 90° to direction of travel)	15 μm/Pixel (800 dpi)	17 μm/Pixel				
Optical resolution y: (y=Resolution in direction of travel; dependent on travel speed and scans/camera)	15 μm/Pixel (800 dpi)	250 μm/Scan at 3 m/min -> 50 mm/sec 125 μm/Scan at 1.5 m/min -> 25 mm/sec				
Height difference z:		+/- 10 mm				
Depth of field of optical system:	+/- 1 mm					
Working distance:	137.5 working distance; +/- 10 mm	137.5 working distance; +/- 10 mm (with Autofocus Unit)				
Scans per second:	50 images / sec.					
Sensor resolution:	1280 x 1024 Pixel 1/1.8"	1024 x 1024 Pixel 1/1.8"				
Sensor type:	CMOS Global Shutter	CMOS				
Spectral range (band-pass):	450 +/- 10 nm	660 +/- 10 nm				
Camera interface:	GigE	CameraLink; optional GigE				
Required controller unit	ı	1				
Controller unit:	I7 Dual Core and Hyper Threading / Embedded Com Express Modul 5					



# WELD SEAM CONTROL SYSTEM EHR® ALUCHECK

### **System versions**

EHR® 3D AluCheck	3D front side	One side weld seam control,1 sensor					
EHR® 2D/3D AluCheck	2D/3D front side	One side weld seam control,1 sensor					
EHR® 2D/3D + 3D AluCheck, A	Incident light	Double side weld seam control, 2 sensors					
EHR® 2D/3D + 3D AluCheck, D	Transmitted light	Double side weld seam control, 2 sensors					
EHR® 2x3D AluCheck	3D front side and 3D rear side	Double side weld seam control, 2 sensors					

More available versions:	Transmitted light versions:
S=stationary, R=robot-guided	type K, type S

# Spare parts list

Description / Article		EHR® 3D AluCheck stationary	EHR® 3D AluCheck robot-guided	EHR® 2D/3D AluCheck Incident light, stationary	EHR® 2D/3D AluCheck Incident light, robot-guided	EHR® 2D/3D AluCheck Transmitted light, type K, stationary	EHR® 2D/3D AluCheck Transmitted light, type K, robot-guided	EHR® 2D/3D + 3D AluCheck stationary	EHR® 2D/3D + 3D AluCheck robot-guided	EHR® 2D/3D + 3D AluCheck Transmitted light, type S, stationary	EHR® 2D/3D + 3D AluCheck Transmitted light, type S, robot-guided
2D/3D TIVIS weld seam sensor with integrated illumination for incident light (pore inspection)	BVS0059			X	X			X	х		
3D TIVIS weld seam sensor	BVS0060	Х	Х					Х	Х		
3D TIVIS weld seam sensor with integr. illumination for incident light	BVS0069	^								х	х
2D/3D TIVIS weld seam sensor with connection for control line of the transmitted light illumination	BVS0070					х	X			х	X
TIVIS AluCheck controller module with CL interface for connection to Siemens Integra PC; suitable for fitting on robot	HWS0960	х	х		х	х	х	Х	х	х	х
TIVIS AluCheck 2D controller module with GigE interface, for connection to Siemens Integra PC; suitable for fitting on robot	HWS0961			х	х	х	x	х	х	х	х
TIVIS AluCheck 3D controller module with CL-interface, for connect. to Siemens Integra PC; suitable for fitting on robot: IP addr. 2	HWS0969							X	x	x	x
Integra Siemens PC with configuration	HWS0962	X	х	х	х	х	Х	Х	х	х	х
AluCheck controller mounting unit with compact switch cabinet, 1 controller	MK0933	X	X								
AluCheck controller mounting unit with compact switch cabinet, 2 controller	MK1116			х	х	X	X				
AluCheck controller mounting unit with compact switch cabinet, 3 controller	MK1117							X	x	x	х
CameraLink cable robot compatible 5 m	BV0144		X		X		X		<b>X</b> (2x)		<b>X</b> (2x)
CameraLink cable 3.5 m robot compatible	BV0148							<b>X</b> (2x)		<b>X</b> (2x)	
TIVIS transmitted light illumination blue 5 m	BV0165					Х	Х				
GigE cable AluCheck 12 m	EK1561	Х	Х	Х	х	Х	Х	Х	х	Х	х
Control cable for transmitted light illumination	EK1811					х	Х				
TIVIS AluCheck control cable RS232 3.5 m	EK1894	Х		Х		X		<b>X</b> (2x)		X(2x)	
TIVIS AluCheck voltage supply cable 3.5 m	EK1895	Х		Х		Х		<b>X</b> (2x)		X(2x)	
Ethernet cable GigE 3.5m 2xM12 plug	EK1896	T		X		X		X		X(2x)	
TIVIS AluCheck control cable RS232 5m robot compatible	EK1897		Х		Х		Х		X(2x)		X(2x)
TIVIS AluCheck voltage supply cable 5m robot compatible	EK1898		X		X		X		X(2x)		X(2x)
Ethernet Kabel GigE, 5m 2xM12-Stecker robot compatible	EK1995				X		X		X	İ	X
Control cable for transmitted light illumination 1.5 m	EK2100									х	X
Robot compatible cable package for AluCheck	EK1800 EK1801	power a	nd an Et	system is in the stribution	ble must					consisting	of a

**ROLAND ELECTRONIC GMBH** 

Otto-Maurer-Strasse 17 Phone: +49(0)7236-9392-0 info@roland-electronic.com 75210 Keltern / Germany Fax: +49(0)7236-9392-33 www.roland-electronic.com



the Alu Check distribution box.
Both cables are supplied, without tube.









Revision 1.0, August 2014 - Subject to technical modification and error