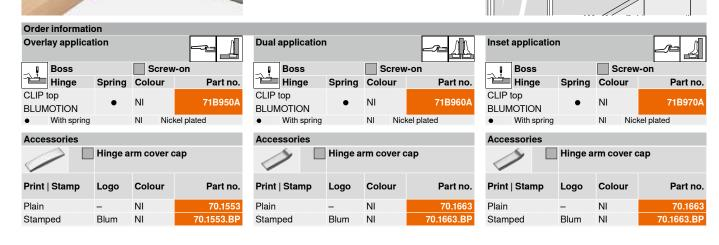
Hinge systems

- ► CLIP top BLUMOTION | CLIP top hinges
- ▶▶ Aluminium frame application

Ablum

CLIP top BLUMOTION 95° aluminium frame door hinge Hinge for narrow alu frame doors CLIP top BLUMOTION with integrated BLUMOTION (with deactivation option) 95° opening angle 3-dimensional front adjustment Convenient spiral-tech depth adjustment Tool-free door to cabinet assembly and removal Boss fixing screws are included Application



CLIP top BLUMOTION | CLIP top – hinges Aluminium frame application ◄

Hinge systems



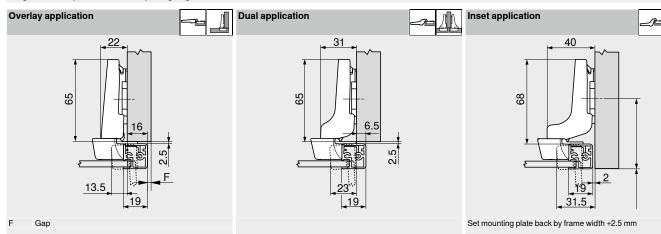
CLIP top BLUMOTION 95° aluminium frame door hinge

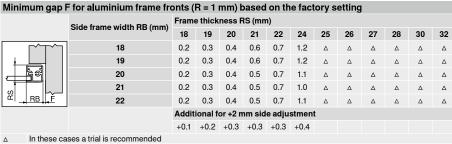
DQDLMM

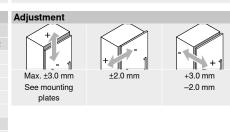
Planning

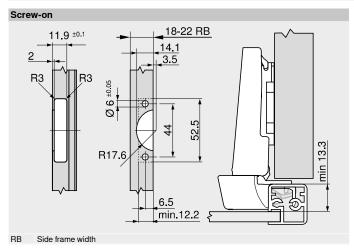
Hinge dimensions and gap calculation based on factory setting (mounting plate spacing = 0 mm)

Hinge and front protrusion at full opening angle









Page instructions Overview – CLIP top BLUMOTION | CLIP top – hinges Mounting plates Accessories – hinge arm cover cap Accessories – general Overview – assembly devices More technical details Assembly, removal and adjustment Short-URL www.blum.com/a210

Catalogue 2020/2021 • KA-140