Panasonic BUSINESS



LCD Projectors



Smart Communication Style to Enhance Business and Learning





LEARNING

Meet the World's Smallest and Lightest 4,500–6,000 lumens Laser Projector Series^{*1}

F TRAINING

12 ANT

Flexibility defines the PT-VMZ60 Series, the world's lightest LCD laser projectors^{*1} developing up to 6,000 lm from a 7.2 kg (15.87 lbs) body. Carry it easily from room to room and let 1.6x zoom and Vertical/ Horizontal Lens-Shift perfectly align large-format pictures on screen in spaces big or small. Easy setup is invaluable for permanent installation, where DIGITAL LINK^{*2} and 4K signal input^{*3} simplify integration. As a SOLID SHINE Laser projector, light-source operation extends to 20,000 hours^{*4} with bright color maintained for longer. Designed for tomorrow to work hard today, the PT-VMZ60 Series is the smarter investment.






Bright, Color-Rich Images with High Contrast

Vivid Images in Bright Environments

SOLID SHINE Laser phosphor drive with advanced LCD optical engine projects bright, vivid, and detailed images regardless of artificial light levels in the room. Text is finely resolved, while graphics and video retain high color saturation and contrast for immersive viewing.

FTRAINING

I COME



High Brightness from a Compact Body

Deploy up to 6,000 Im^{*5} of brightness from a projector weighing just 7.2 kg (15.87 lbs), currently the smallest and lightest LCD laser projector series in the world^{*1}. High brilliance makes pictures pop even under the glare of interior lights, making projection more engaging than ever.

High 3,000,000:1*6 Contrast

High-precision digital laser light output modulation achieves 3,000,000:1*⁶ dynamic contrast while minimizing power consumption. High-contrast performance adds depth, dimensionality, and realism to video, defining details in shadows even when bright and dark scenes frequently interchange.

A Clearer View with Daylight View Basic

Daylight View Basic enhances sharpness by optimizing detail reproduction in dark areas of the image, which can be difficult to see in bright light. A sensor measures ambient light, allowing halftone color and brightness to be optimized to best suit the surrounding level of illumination.

No Light-Source Replacement for 20,000 Hours*4

Laser light-source operation extends up to 20,000 hours^{*4}, lowering maintenance cost, labor, and waste when compared to lamp-based alternatives. Organizations can slim down spare-part inventories and minimize downtime.

Reusable Air Filter Extends Maintenance

In areas with average levels of dust, such as classrooms and offices, the projector's air filter doesn't require maintenance for up to 20,000 hours*⁷. The eco-friendly filter can be washed and reused up to two times, saving on replacement costs.



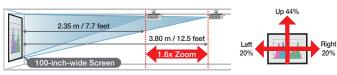
*1 For LCD Laser projectors in the 5,000-6,000-lumens-class or higher (PT-VMZ40 excluded) as of March 2019. *2 PT-VMZ40 does not feature a DIGITAL LINK terminal. *3 Supports signals up to 4K/30p. A signal with different resolution is converted to the number of display dots. PT-VMZ60/VMZ50/VMZ40: 1920 x 1200 dots, PT-VMW60/VMW50: 1280 x 800 dots. Applicable terminals: DIGITAL LINK terminal/HDMI terminal. *4 Around this time, light output will have decreased by approximately 50 %. IEC6/2087: 2008 Broadcast contents, NORMAL Mode, Dynamic Contrast [2], under conditions with 30°C (86 °FI), 700 ml (2,297 ft] above sea level, and 0.15 mg/m² of particulate matter. Estimated time until light output declines to 50 % varies depending on environment. *5 For the PT-VMZ60/VMX60. Measurement, measuring conditions, and method of notation all comply with ISO/ICE 21118: 2012 international standards. Yalue is average of all products when shipped. *6 All white/all black. PICTURE MODE: DYNAMIC CONTRAST: [1]. *7 Fitter cleaning cycle: 20,000 hours (under dust conditions of 0.08 mg/m²), 10,000 hours (under dust conditions of 0.15 mg/m²).



Easy Installation, Simple Setup

1.6x Zoom Lens and Lens Shift Function

The 1.6x zoom lens with flexible 1.09–1.77:1 throw-ratio enables large-format projection from close up or far away from the screen: ideal for permanent installation in large or small rooms. Wide-range Vertical/Horizontal Lens-Shift aligns the image to fit the projection surface in moments. This is handy when the projection position is too high, too low, or off-center.



Supports 4K signal input*3

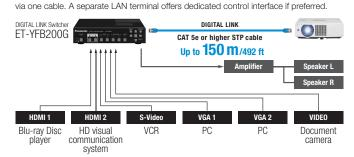


The PT-VMZ60 Series supports 4K/30p signal input^{v3} via HDMI[®] or DIGITAL LINK^{v2} terminals, enabling seamless integration into existing or planned 4K-ready system infrastructure.

Single-Cable DIGITAL LINK*2 Solution



A dedicated DIGITAL LINK*² terminal transmits AV and control signals via LAN cable for up to 150 m (492 ft)*⁸ and 4K video for up to 50 m (164 ft)*⁹. Optional DIGITAL LINK Switcher*¹⁰ and Digital Interface Box*¹⁰ reduce complexity, acting as a hub for connected sources and routing signals to the projector



Horizontal, Vertical, and Corner Keystone Correction

Manual keystone adjustment fits the image to the screen when projecting from an unusual angle. Curved Screen Correction removes barrel or pincushion distortion for natural projection onto curved surfaces.

Convenient Shutter Function

A button on top of the unit or the remote blocks light output temporarily. It's useful at break-time or whenever you don't require image display, but want the projector powered on, cued up, and ready to go again instantly.

		Ĉ
SELECT	SHUTTER	<u> </u>
))L+	\bigcirc	Ľ
)L+		
\rightarrow	•	

Functions That Smoothly Facilitate Communication

Quick Start and Quick Off

The projector's laser light-source doesn't need time to warm up, so images appear almost instantaneously in Quick Start/Quick Off Standby Mode⁺¹¹. There's no cool-down required—it's safe to switch the unit off at any time.

Wireless Projection Function with Optional Module

Project wirelessly via PC using Presenter Light for Windows[®] or Panasonic Wireless Projector app⁺¹² for iOS and Android[™] devices by connecting the optional AJ-WM50 Wireless Module⁺¹³ to the projector's USB input.

Presenter Light for Windows® PCs

- Supports images, video, and documents such as PDF and PowerPoint®
- Mirrors PC screen on the big screen

Project media from up to four PCs simultaneously in Split Screen Mode
 Note: Audio playback may be disrupted or become noisy while images and sound are being transmitted.
 Should this occur, navigate to [Audio settings] and check [No] against the [Allow audio capture] option.

hould this occur, navigate to [Audio settings] and check [No] against the [Allow audio capture] option.

Wireless Projector for iOS/Android™

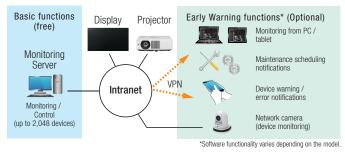
Dedicated apps for iOS and Android devices feature simple 3-step initial connection and support the transmission of still images and PDF data.

Memory Viewer Light Function

You don't need to connect a computer to start presenting—just insert a USB memory stick containing your media and start projecting straight away.

Multi Monitoring & Control Software

Manage up to 2,048 devices via network with system map visualization and auto-search of unregistered devices. The free software is available with Early Warning functions (free 90-day trial**). These enable real-time monitoring, abnormality detection, and much more.



Other Features

- Direct Power Off
 Low 0.4 W Power-Consumption on Standby
- Auto Input Signal Search
 Color-Board and Blackboard Modes
- Easy Remote Monitoring and Control Over LAN
- Compatible with Crestron Connected™, AMX DD, and PJLink™ PLink
- Built-in 10 W Speaker

*8 150 m [492 ft] transmission available only with ET-YFB2006 DIGITAL LINK Switcher for signals up to 1080p in Long Reach Mode. Requires CAT 5e STP cable or higher. *10 ET-YFB2006 DIGITAL LINK Switcher and ET-YFB1006 Digital Interface Box do not support 4K signal transmission. Not available for PT-VMZ40. *11 When ECO MANAGEMENT > QUICK STARTUP is set to ON. Quick Start is unavailable after the Available Period setting has expired. When QUICK STARTUP is set to ON, the projector continues to warrun p, increasing power consumption. *12 Please check device and OS requirements before download and installation. *13 Product availability may vary on region and country. The suffix at the end of the model number is omitted. *14 Installation of Multi Monitoring & Control Software functions. A free 90-day trial is offered upon installation of Multi Monitoring & Control Software. To continue using Early Warning Software functions, please purchase a license (one per PC) and activate at PASS.



Specifications

Model		PT-VMZ60	PT-VMZ50	PT-VMZ40	PT-VMW60	PT-VMW50		
Projector type		LCD Projectors						
LCD panel	Panel size	16.3 mm (0.64 in) diagonal (16:10 aspect ratio)						
	Display method	Transparent LCD panel (x 3, R/G/B)						
	Drive method	Active matrix method						
	Pixels	2,304,000 (1920 x 1200) x 3, total of 6,912,000 pixels 1,024,000 (1280 x 800) x 3, total of 3,072,000 pi						
Light source		Laser diodes						
Light output*1		6,000 lm	5,000 lm	4,500 lm	6,000 lm	5,000 lm		
Time until light	t output declines to 50 %*2	20,000 hours (NORMAL)						
Resolution		1920 x 1200 pixels 1280 x 800 pixels						
Contrast*1		3,000,000:1 (all white/all black) (PICTURE MODE: DYNAMIC, DYNAMIC CONTRAST: [1])						
Screen size (di	iagonal)	0.76-7.62 m (30-300 in), 16:10 aspect ratio						
Center-to-corn	ner uniformity*1	85%						
Lens		1.6 x Manual zoom (Throw ratio: 1.09–1.77:1) Manual focus lens, F = 1.60–2.12, f = 15.30–24.64 mm						
Lens shift	Vertical (from center of screen)	+44%, 0% (Manual)						
	Horizontal (from center of screen)	+20 %, -20 % (Manual)						
Keystone corre	ection range	Vertical: ±25 °, Horizontal: ±35 ° Vertical, Horizontal: ±35 °						
Installation		Horizontal/vertical, free 360-degree installation						
Terminals	HDMI 1/2 IN	HDMI 19-pin x 2 (Compatible with HDCP, Deep Color, 4K/30p signal input), Audio Signal: Linear PCM (Sampling frequency: 48 kHz/44.1 kHz/32 kHz)						
	COMPUTER 1 IN	D-sub 15-pin (female) x 1 (RGB/YPBPR/YCBCR)						
	COMPUTER 2 IN/OUT	D-sub 15-pin (female) x 1 (RGB/YPBPR/YCBCR) (input/output switching)						
	VIDEO IN	Pin jack x 1						
	AUDIO 1/2 IN	M3 stereo mini-jack x 2						
	AUDIO 3 IN	Pin jack (L/R) x 1						
	VARIABLE AUDIO OUT	M3 stereo mini-jack x 1						
	SERIAL IN	D-sub 9-pin (female) x 1 for computer control (RS-232C compliant)						
	LAN	RJ-45 x 1 for network control, 10Base-T, 100Base-TX, compatible with PJLink" (Class 2)						
	DIGITAL LINK/LAN	RJ-45 x 1 for network and DIGITAL 100Base-TX, compatible with PJLi 4K/30p signal input	LINK connection, HDBase-T [™] compliant, nk [™] (Class 2), HDCP, Deep Color,	RJ-45 x 1 for network and DIGITAL LINK connection, HDBase-T [™] complian 100Base-TX, compatible with PJLink [™] (Class 2), HDCP, Deep Color, 4K/30p signal input				
	USB (VIEWER/WIRELESS/DC OUT)	USB connector (Type A) x 1 for Memory Viewer function, optional Wireless Module AJ-WM50, power supply (DC 5 V, maximum 2 A*3)						
Power supply		AC 100 V-240 V, 50/60 Hz						
Power consum	ption	TBD	370 W	365 W	TBD	360 W		
Built-in speaker		10 W monaural						
Cabinet materials Molded plastic								
Filter*4 Included [Filter cleaning cycle: 20,000 hour			000 hours (under dust conditions of 0.08	ng/m³), 10,000 hours (under dust co	nditions of 0.15 mg/m ³)]			
Operation noise*1		TBD NORMAL: 37 dB, QUIET: 27 dB TBD NORMAL: 37 dB, QU				NORMAL: 37 dB, QUIET: 27 dB		
Dimensions (W x H x D)		399 mm x 115 mm x 348 mm (15 ²³ /32" x 4 ¹⁷ /32" x 13 ¹¹ /16") (Not including protruding parts) 399 mm x 133 mm x 348 mm (15 ²³ /32" x 5 ¹ /4" x 13 ¹¹ /16") (With feet at shortest position)						
Weight*5 Approx. 7.2 kg (15.87 lbs)								
Operating envi	ng environment Operating temperature: 0-45 °C (32-113 °F)*6 Operating humidity: 20-80 % (No condensation)							
Applicable soft	tware	1 0 7 1	condensation) e, Logo Transfer Software, Presenter Ligh	t Software for Windows®, Wireless Pr	rojector App for iOS/Android™			

*1 Measurement, measuring conditions, and method of notation all comply with ISO/EC 21118: 2012 International standards. Value is average of all products when shipped. *2 Around this time, light output will have decreased by approximately 50 %. IEC62087: 2008 Broadcast contents, NORMAL Mode, Dynamic Contrast [2], under conditions with 30 °C (86 °F). 700 m (2,297 ft) above sea level, and 15 mg/m² of particulate matter. Estimated time until light output declines to 50 % varies depending on environment. *3 On standby, power supply is available with Ouck Startup set to ON or Power Management set to Ready. *4 Filter cleaning cycle varies depending on environment. Filter can be washed and reused up to two times. *5 Average value. May differ depending on the actual unit. *6 Light output is limited at operating temperatures higher than 30 °C (86 °F), and projectors cannot be operated at altifudes higher than 2.700 m (8,286 tt) above sea level.

Projection distance

PT-VMZ60 / VMZ50 / VMZ40 / VMW60 / VMW50

(16:10 aspect ratio; throw ratio 1.09–1.77:1, UD ratio 17:1)								
Projection image size	Projection distance (L)		Height from the edge of					
Diagonal (inch)	al (inch) min. (wide) max. (tele)		screen to center of lens (H)					
30″	0.68 [2.23]	1.12 [3.67]	0.022 - 0.201 [0.072 - 0.659]					
40″	0.93 [3.05]	1.51 [4.95]	0.030 - 0.270 [0.098 - 0.886]					
50″	1.16 [3.81]	1.89 [6.20]	0.037 - 0.337 [0.121 - 1.106]					
60″	1.39 [4.56]	2.26 [7.41]	0.045 - 0.403 [0.148 - 1.322]					
70″	1.64 [5.38]	2.66 [8.73]	0.052 - 0.472 [0.171 - 1.549]					
80″	1.87 [6.14]	3.03 [9.94]	0.060 - 0.538 [0.197 - 1.765]					
90″	2.12 [6.96]	3.43 [11.25]	0.067 - 0.607 [0.220 - 1.991]					
100″	2.35 [7.71]	3.80 [12.47]	0.075-0.673 [0.246-2.208]					
120″	2.83 [9.28]	4.57 [14.99]	0.090 - 0.808 [0.295 - 2.651]					
150″	3.54 [11.61]	5.72 [18.77]	0.112 - 1.010 [0.367 - 3.314]					
200″	4.73 [15.52]	7.64 [25.07]	0.150 - 1.346 [0.492 - 4.416]					
250″	5.92 [19.42]	9.56 [31.36]	0.187 - 1.683 [0.614 - 5.522]					
300″	7.11 [23.33]	11.48 [37.66]	0.224 - 2.019 [0.735 - 6.624]					

Upper edge of projected image нŢ <u>____</u> ~~~~ Projected image

Lower edge of projected image

Optional Accessories

unit: meters [feet]

The value for L (distance to screen)

At the shortest projection distance,

the zoom lens characteristics may cause slight image distortion.

varies slightly depending on the zoom

- High-Ceiling Mount Bracket ET-PKL100H
- Low-Ceiling Mount Bracket FT-PKI 100S
- Attachment for Ceiling Mount Bracket ET-PKV400B
- Replacement Filter Unit ET-RFV500
- Wireless Module

AJ-WM50 Note: Product availability may vary on region and country. The suffix at the end of the model number is omitted. DIGITAL LINK Switcher

ET-YFB200G Note: ET-YFB200G is not compatible with 4K signals. Not available for PT-VMZ40.

• Digital Interface Box

ET-YFB100G Note: ET-YFB100G is not compatible with 4K signals. Not available for PT-VMZ40.

• Early Warning Software

ET-SWA100 Series Note: Part number suffix may differ depending on the license type. * Multi Monitoring & Control Software Ver. 2.0 or later is required. Please download from the following website: https://panasonic.net/cns/projector/download/application/

Terminals



PT-VMZ60/VMZ50/VMW60/VMW50





Weights and dimensions shown are approximate. Specifications and appearance are subject to change without notice. Product availability may vary on region and country. This product may be subject to export control regulations. The terms HDMI and HDMI High-Definition Multimedia Interface, and the HDMI Logo are trademarks or registered trademarks of HDMI Licensing Administrator, i.c. in the United States and other countries. Trademark PULink is a trademark applied for trademark rights in Japan, the United States of America and other countries and areas. Windows[®] is a registered trademark of Microsoft Corporation in the U.S. and other countries and areas. Windows[®] is a registered trademark of Microsoft Corporation in the U.S. and other countries and areas. Windows[®] is a registered trademark of Microsoft LLC. IOS is a trademark or registered trademark or Different and is used under license. SOLD SHINE is a trademark of Panasonic Corporation. All other trademarks are the property of their respective trademark owners. Projection images simulated. © 2019 Panasonic Corporation. All rights reserved. rights reserved.



For more information about Panasonic projectors, please visit: Projector Global Website - panasonic.net/cns/projector Facebook - www.facebook.com/panasonicprojectoranddisplay YouTube - www.youtube.com/user/PanasonicProjector